2022-2023 Offshore Special Regulations

Governing Offshore Racing for Monohulls & Multihulls



sport / nature / technology

THE WORLD SAILING OFFSHORE SPECIAL REGULATIONS

for 2022 – 2023

Governing Offshore Racing for Monohulls & Multihulls

Structural Features · Boat Equipment Personal Equipment · Training

World Sailing

Offshore Racing Environmental Code

World Sailing is committed to the promotion of care for the environment. In offshore racing we will

- use holding tanks where fitted and empty at a pump-out station or more than 3 miles offshore
- in the bilges use oil collection pads and dispose properly ashore
- use environmentally-friendly cleaning products suitable for the marine environment
- retain garbage on board for recycling or disposal ashore except on a long voyage when biodegradable waste may be discharged overboard
- avoid the use of 2-stroke engines (except advanced models with pollution control)
- use shore toilets when in port
- observe IMO guidelines on biofouling
- use solar, water power or wind charging when appropriate
- encourage new offshore racing yachts (OSR Cat 0, 1 & 2) constructed after 2022, to produce at least 20% of their power requirements using renewable energy sources whilst racing

Published by World Sailing Limited.

© ORC Ltd. 2002, amendments 2003-2022 © World Sailing Limited Revision December 2021, 3.02 and Appendix L updated 15 February 2022

World Sailing Limited, PO Box 95, 2a Lord Street, Douglas, Isle of Man, IM99 1HP

E-Mail technical@sailing.org Website www.sailing.org

CONTENTS

Section 1	Fundamental and Definitions	4
Section 2	Application and General Requirements	6
Section 3	Structural Features, Stability, Fixed Equipment	7
Section 4	Portable Equipment and Supplies for the Boat	16
Section 5	Personal Equipment	23
Section 6	Training	24

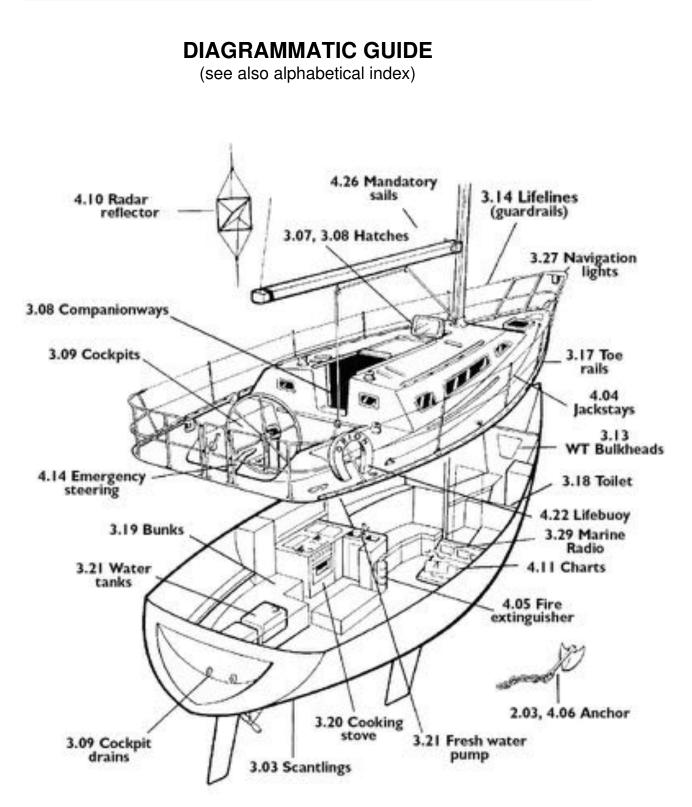
Appendices

Appendix A,B,C,F,L are minimum standards; D,E,G,H,J,K are advisory;

Α	Moveable and Variable Ballast	25
В	For Inshore Racing	27
С	For Inshore Dinghy Racing	29
D	A guide to ISO and other standards	31
Ε	World Sailing Code for the Organisation of Oceanic Races	34
F	Standard Inspection Card	38
G	Training	39
Н	Medical Training	48
J	Hypothermia	51
Κ	Drogues and Sea Anchors	55
L	Model Keel and Rudder Inspection Procedure	57
Alph	abetical Index	59

Alphabetical Index

The Special Regulations Sub-Committee was created in 1967 by the newly formed Offshore Rule Co-ordinating Committee, later the Offshore Racing Council now the Offshore Racing Congress. As the horizons of offshore racing extended into round-the world and multihull activities, so too did the scope of Special Regulations, which now cover racing in seven categories. Interpretations, amendments, and also extract files for particular categories and boat types, are available on the World Sailing web site (https://www.sailing.org/inside-world-sailing/rules-regulations/offshorespecial-regulations/).



JANUARY 2022 - DECEMBER 2023

© ORC Ltd. 2002, amendments 2003-2022 © World Sailing Limited *Version 0.8 - 15 February 2022*

Copyright

When reprinting these regulations National Authorities and Race Organizers should:

- request copyright permission from World Sailing and ORC Ltd (normally given free of charge)
- display a copyright acknowledgement with the reprint (similar to © ORC Ltd.
- 2002, amendments 2003-2022 © World Sailing Limited)
- make any amendments by deleting contrary provisions and indicating that changes have been made
- supply a copy of the reprint to each of World Sailing and ORC Ltd

Official interpretations shall take precedence over these Special Regulations and will be indexed, numbered, dated and displayed on the World Sailing web site <u>https://www.sailing.org/inside-world-sailing/rules-regulations/offshore-special-regulations/</u>

Language & Abbreviations Used

Mo - Monohull

Mu - Multihull

 $\ast\ast$ - means the item applies to all types of boat in all Categories except 5 for which see Appendix B or 6 for which see Appendix C.

RED TYPE indicates significant changes in 2022

Guidance notes and recommendations have been removed from the Regulations and are available on <u>https://www.sailing.org/inside-world-sailing/rules-regulations/offshore-special-regulations/</u>

The use of the masculine gender shall be taken to mean either gender

Administration

The Offshore Special Regulation are administered by the World Sailing Special Regulation Sub-Committee whose terms of reference are as follows: (https://www.sailing.org/inside-world-sailing/rules-regulations/constitution-regulations/)

World Sailing Regulation 6.9.8.3 - The Special Regulations Sub-Committee shall:

(a) be responsible for the maintenance, revision and changes to the World Sailing Offshore Special Regulations governing offshore racing, under licence from ORC Ltd. Such changes shall be biennial with revised editions published in January of each even year, except that matters of an urgent nature affecting safety may be dealt with by changes to the Regulations on a shorter time scale;

(b) monitor developments in offshore racing relative to the standards of safety and seaworthiness.

Any queries please E-Mail: technical@sailing.org

			NDAMENTAL AND DEFINITIONS
**	1.01 1.01.1	The pu uniform	se and Use rpose of the Offshore Special Regulations (OSR) is to establish minimum equipment, accommodation and training standards for ull and multihull (excluding proa) boats racing offshore.
**	1.01.2	governi	R do not replace, but rather supplement, the requirements of mental authority, Classification Society certification, the Racing Rules ng (RRS), Equipment Rules of Sailing (ERS), class rules and Rating s.
**	1.01.3	Use of Particul which i	the OSR does not guarantee total safety of the boat and her crew. ar attention is drawn to the description of OSRs for inshore racing ncludes that adequate shelter and or effective rescue is available all he course. This is not included in more onerous OSR categories.
	1.02	-	nsibility of Person in Charge
**	1.02.1		RRS 3 the responsibility for a boat's decision to participate
			ce or continue racing is hers alone. The safety of a boat and
			ew is the sole and inescapable responsibility of the Person in
			e who shall do his best to ensure that the boat is fully found, Ighly seaworthy and manned by an experienced and
			priately trained crew who are physically fit to face bad
			er. The person in charge shall also assign a person to take
			is responsibilities in the event of his incapacitation.
**	1.02.2		the establishment of the OSR, nor their use by Organizing
			ties, nor the inspection of a boat under the OSR in any way limits or
**	1.02.3		the complete and unlimited responsibility of the Person in Charge. icipating in a race conducted under the OSR, the person in charge,
	1.02.5		impetitor and boat owner agrees to reasonably cooperate with the
			ing authority and World Sailing in the development of an
			indent incident report as specified in 2.02
	1.03		tions, Abbreviations, Word Usage
**	1.03.1		ons of Terms used in this document
	Abbrevia	ation	Description
	#		Pound force (lbf)
	ABS		American Bureau of Shipping
	Age Date	e	Month/year of first launch
	AIS		Automatic Identification Systems
	CEN		Comité Européen de Normalisation
	Coaming]	The part of the cockpit, including the transverse after limit, over which water would run when the boat is floating level and the cockpit is filled to overflowing
	COLREG	S	International Regulations for Preventing Collisions at Sea
	Containe Cockpit	ed	A cockpit where the combined area open aft to the sea is less than 50% maximum cockpit depth x maximum cockpit width
	CPR		Cardio-Pulmonary Resuscitation
	Crewme	mber	Every person on board
	DSC		Digital Selective Calling
	EN		European Norm
	EPIRB		Emergency Position-Indicating Radio Beacon
	ERS		World Sailing - Equipment Rules of Sailing
	FA Statio	on	The transverse station at which the upper corner of the transom meets the sheerline.

First Launch	Month & year of first launch of the individual boat		
First Launch Foul-Weather	Clothing designed to keep the wearer dry and may consist of one		
Suit	piece or several		
GMDSS	Global Maritime Distress & Safety System		
GNSS	Global Navigation Satellite System		
GPS	Global Positioning System		
Hatch	The term hatch includes the entire hatch assembly including the lid or cover as part of that assembly		
HMPE	High Modulus Polyethylene (Dyneema®/Spectra® or equivalent)		
IMO	International Maritime Organisation		
IMSO	The International Mobile Satellite Organisation, the independent, intergovernmental organisation that oversees Inmarsat's performance of its Public Service Obligations for the GMDSS and reports on these to IMO		
INMARSAT	Inmarsat Global Limited is a private company that provides GMDSS satellite distress and safety communications, plus general communications via voice, fax and data		
ISAF	International Sailing Federation- (now World Sailing)		
ISO	International Standard Organization or International Organization for Standardization.		
ITU	International Telecommunications Union		
Jackstay	A securely fastened webbing or rope which permits a crewmember to move from one part of the boat to another without having to unclip a safety harness tether.		
LH	Hull Length as defined by the ERS		
Lifeline	Rope or wire line rigged as guardrail / guardline around the deck		
LSA	IMO International Life-Saving Appliance Code		
LWL	(Length of) loaded waterline		
Monohull	A boat with one hull		
Moveable Ballast	Material carried for the sole purpose of increasing weight and/or influencing stability and/or trim and which may be moved transversely but not varied in weight while a boat is racing		
Multihull	A boat with more than one hull		
Open Cockpit	A cockpit that is not a Contained Cockpit.		
ORC	Offshore Racing Congress (formerly Offshore Racing Council)		
OSR	Offshore Special Regulation(s)		
Permanently Installed	The item is effectively built-in by e.g. bolting, welding, glassing etc. and may not be removed for or during racing.		
PLB	Personal Locator Beacon		
Primary Launch	Month & Year of first launch of the first boat of the production series or first launch of a non-series boat		
Proa	Asymmetric Catamaran		
Rode	Rope, chain, or a combination of both, which is used to connect an anchor to the boat.		
RRS	World Sailing - Racing Rules of Sailing		
Safety Line	A tether used to connect a safety harness to a strong point		
SAR	Search and Rescue		
SART	Search and Rescue Transponder		

	Securely Fastened	Held strongly in place by a method (e.g. rope lashings, wing-nuts) which will safely retain the fastened object in severe conditions including a 180° capsize and allows for the item to be removed
		and replaced during racing
	SOLAS	Safety of Life at Sea Convention
	SSS	The Safety and Stability Screening numeral
	Static Ballast	Material carried for the sole purpose of increasing weight and/or to influencing stability and/or trim and which is not moved or varied in weight while a boat is racing
	Static Safety Line	A safety line (usually shorter than a safety line carried with a harness) kept clipped on at a work-station
	STIX	ISO 12217-2 Stability Index
	Variable Ballast	Water carried for the sole purpose of influencing stability and/or trim and which may be varied in weight and/or moved while a boat is racing.
	Waterline	The water surface when the boat is floating in measurement trim
	World Sailing	formerly the International Sailing Federation or ISAF
**		vords "shall" and "must" are mandatory, and "should" and "may" are
**		issive. vord "yacht" shall be taken as fully interchangeable with the word ".
**	2.01 Cate Orga may	PPLICATION & GENERAL REQUIREMENTS gories of Events nizing Authorities shall select from one of the following categories and modify the OSR to suit local conditions
MoMu0	Trans or se temp exter	gory 0 -oceanic races, including races which pass through areas in which air a temperatures are likely to be less than 5°C (41°F) other than orarily, where boats must be completely self-sufficient for very ded periods of time, capable of withstanding heavy storms and ared to meet serious emergencies without the expectation of outside rance.
MoMu1	2.01.2 Cate Races self-s storm	gory 1 s of long distance and well offshore, where boats must be completely ufficient for extended periods of time, capable of withstanding heavy as and prepared to meet serious emergencies without the expectation
MoMu2	2.01.3 Cate Races large	tside assistance gory 2 s of extended duration along or not far removed from shorelines or in unprotected bays or lakes, where a high degree of self-sufficiency is
	2.01.3 Cate Races large requi 2.01.4 Cate Races	tside assistance gory 2 s of extended duration along or not far removed from shorelines or in unprotected bays or lakes, where a high degree of self-sufficiency is red of the boats gory 3 s across open water, most of which is relatively protected or close to
MoMu3	2.01.3 Cate Races large requi 2.01.4 Cate Races shore 2.01.5 Cate Short	tside assistance gory 2 s of extended duration along or not far removed from shorelines or in unprotected bays or lakes, where a high degree of self-sufficiency is red of the boats gory 3 s across open water, most of which is relatively protected or close to lines. gory 4 races, close to shore in relatively warm or protected waters normally
MoMu2 MoMu3 MoMu4	2.01.3 Cate Races large requi 2.01.4 Cate Races shore 2.01.5 Cate Short held 2.01.6 Spec Short adeq	tside assistance gory 2 s of extended duration along or not far removed from shorelines or in unprotected bays or lakes, where a high degree of self-sufficiency is red of the boats gory 3 s across open water, most of which is relatively protected or close to lines.

 The Organizing Authority of a race will establish whether any incidents occurred, which if reported would be likely to be relevant to evolving the Offshore Special Regulations, the plan review process, or in increasing safety. The Organizing Authority will follow any guidelines issued by World Saling concerning incident reporting. Inspection A boat may be inspected at any time. If she fails to comply with the OSR her entry may be rejected or she will be subject to protest. Cod. General Requirements Cod. First and the upper date, it will not have exceeded its expiry date whilst racing when not in use be stowed in conditions in which deterioration is minimised D be of a type, size and capacity suitable and adequate for the intended use and size of the boat. Cod. Strength of Build and Rig Soll. Strength of Build and Rig Soll. Strength of Build and Rig Coll. Strength or Build and Rig (not applicable to boats with freestanding masts) Coll. Watertight and Structural Integrity of a Boat Soll. Watertight and Structural Integrity of a Boat Soll. Watertight and Structural Integrity of a Boat Soll. Besentially watertight and all openings shall be capable of being immediately secured. Centreboard, dageerboard trunks and the like shall not open into the interior of a hull exet whet here are no visible stess carcek particularly around the keel, hull/keel attachment, hull appendages and other stress points, incide the hull, backing plates, boling arrangenents and keel floors. (See Appendix L - Model Keel and Rudder Inspection - Consult the owner's manual for any inspletive and mather and exernal insp		2.02	Incident Reporting
 safety. The Organizing Authority will follow any guidelines issued by World Sailing concerning incident reporting. 2.03 Inspection A boat may be inspected at any time. If she fails to comply with the OSR her entry may be rejected or she will be subject to protest 2.04. General Requirements 2.04. All equipment required by OSR shall:	**		The Organizing Authority of a race will establish whether any incidents occurred, which if reported would be likely to be relevant to evolving the
 A boat may be inspected at any time. If she fails to comply with the OSR her entry may be rejected or she will be subject to protest 2.04. General Requirements a) function properly b) be regularly checked, cleaned and serviced c) if it has an exploy date, it will not have exceeded its expiny date whilst racing when not in use be stowed in conditions in which deterioration is minimised e) be readily accessible f) be of a type, size and capacity suitable and adequate for the intended use and size of the boat. 2.04.2 Heavy items shall be permanently installed or securely fastened SECTION 3 - STRUCTURAL FEATURES, STABILITY, FIXED EQUIPMENT A boat shall be/have: 3.01.3 Strength of Build and Rig 3.01.1 Properly rigged, fully seaworthy and shall meet the OSR 3.01.2 Equipped with shrouds and at least one forestay that shall remain connected to the mast and the boat while racing (not applicable to boats with free-standing masts) 3.02.1 Essentially watertight and all openings shall be capable of being immediately secured. Centreboard, dageford runks and the like shall not open into the interchoard, daggeford runks and the like shall not open into the water. Check that there are no visible stress cracks particularly around the keel hull/keel atachment, hull appendages and other stress points, inside the hull, backing plates, bolting armagments and keel floos. (See Appendix L - Model Keel and Rudder Inspection Procedure) Mo3 3.02.3 Effective 1 January 2022: Structural Inspection externally with the boat out of the water. Check that there are no visible stress points, inside the hull, backing plates, bolting armagments and keel floos. (See Appendix L - Model Keel and Rudder Inspection Procedure) Mo3, 1,2 3.02.4 Effective 1 January 2022: Structural Inspection in accordance with 3.02.2 within 24			safety. The Organizing Authority will follow any guidelines issued by World
 Code Tray De Trajected or she will be subject to protest Code General Requirements Code General Requirements Code Tray De Trajected or she will be subject to protest General Requirements Code Tray De Trajected or Shall: a) function properly b) be regularly checked, cleaned and serviced c) if it has an expiry date, it will not have exceeded its expiry date whilst racing d) when not in use be stowed in conditions in which deterioration is minimised b) be regularly checked, cleaned and serviced c) if it has an expiry date, it will not have exceeded its expiry date whilst racing d) when not in use be stowed in conditions in which deterioration is minimised b) be regularly accessible c) be of a type, size and capacity suitable and adequate for the intended use and size of the boat. Section 3 - STRUCTURAL FEATURES, STABILITY, FIXED EQUIPMENT A boat shall be/have: 3.01.1 Properly rigged, fully seaworthy and shall meet the OSR c) Equipped with shrouds and at least one forestary that shall remain connected to the mast and the boat while racing (not applicable to boats with free-standing masts) ** 3.01.3 The forestary referenced above shall be sized and connected in a way that ensures it is capable of withstranding the full sailing loads independent of any headsail ulfi load capacity ** 3.02.1 Watertight and all openings shall be capable of being immediately secured. Centreboard, daggerboard trunks and the like shall not open into the interior of a hull except via a watertight maintenance hath with the opening entrely above the Waterline Mo0,1,2 3.02.2 Effective 1 January 2022: Struc	ste ste	2.03	Inspection
*** 2.04.1 All equipment required by OSR shall: *** a) function properly *** b) be regularly checked, cleaned and serviced *** c) if it has an expiry date, it will not have exceeded its expiry date whilst racing ** c) bo or a type, size and capacity suitable and adequate for the intended use and size of the boat. ** c) be of a type, size and capacity suitable and adequate for the intended use and size of the boat. ** 2.04.2 Heavy items shall be permanently installed or securely fastened SECTION 3 - STRUCTURAL FEATURES, STABILITY, FIXED EQUIPMENT A boat shall be/have: 3.01.1 3.01.1 Properly rigged, fully seaworthy and shall meet the OSR *** 3.01.2 Equipmed with shrouds and at least one forestay that shall remain connected to the mast and the boat while racing (not applicable to boats with free-stan ing masts) *** 3.02.1 The forestay referenced above shall be sized and connected in a way that ensures it is capable of withstanding the full salling loads independent of any headsall luff load capacity *** 3.02.1 Essentially watertight and all openings shall be capable of being immediately secured. Centreboard, dagerboard trunks and the like shall not open into the interior of a hull except via a watertight maintenance hatch with the opening inspection to be conducted by a qualified person extern	**	2.04	entry may be rejected or she will be subject to protest
 a) function properly b) be regularly checked, cleaned and serviced if it has an expiry date, it will not have exceeded its expiry date whilst racing when not in use be stowed in conditions in which deterioration is minimised be readily accessible b) be of a type, size and capacity suitable and adequate for the intended use and size of the boat. ** 2.04.2 Heavy items shall be permanently installed or securely fastened SECTION 3 - STRUCTURAL FEATURES, STABILITY, FIXED EQUIPMENT A boat shall be/have: 3.01.1 Properly rigged, fully seavorthy and shall meet the OSR ** 3.01.2 Equipped with shrouds and at least one forestay that shall remain connected to the mast and the boat while racing (not applicable to boats with free-standing masts) 3.01.3 The forestay referenced above shall be sized and connected in a way that ensures it is capable of withstanding the full salling loads independent of any headsail luff load capacity ** 3.02.1 Essentially watertight and all openings shall be capable of being immediately secured. Centreboard, daggerboard trunks and the like shall not open into the interior of a hull except via a watertight maintenance hatch with the opening entirely above the Waterline Mo0,1,2 3.02.2 Effective 1 January 2022; Structural Inspection - Consult the owner's manual for any instructions for keel bot checking and recipithering. The following inspection to be conducted by a qualified person externally with the boat out of the water. Check that there are no visible stress cracks particularly around the keel, AulUkeel attaChuneth, hull appendages and other stress points, inside the hull, backing plates, botting arrangements and keel floors. (See Appendix L - Model Keel and Rudder Inspection Procedure) Mo3 3.02.2 Effective 1 January 2022; Evidence of a structural inspection in ac	**	-	•
 b) be regularly checked, cleaned and serviced if it has an expiry date, it will not have exceeded its expiry date whilst racing when not in use be stowed in conditions in which deterioration is minimised be or a type, size and capacity suitable and adequate for the intended use and size of the boat. 2.04.2 Heavy items shall be permanently installed or securely fastened SECTION 3 - STRUCTURAL FEATURES, STABILITY, FIXED EQUIPMENT A boat shall be/have: 3.01.3 Strength of Build and Rig 3.01.1 Properly rigged, fully seaworthy and shall meet the OSR 3.01.2 Equipped with shrouds and at least one forestay that shall remain connected to the mast and the boat while racing (not applicable to boats with free-stand magnets) 3.01.3 The forestay referenced above shall be sized and connected in a way that ensures it is capable of withstanding the full saling loads independent of any headsail luff load capacity 3.02.1 Essentially watertight and Structural Integrity of a Boat 3.02.1 Essentially watertight and all openings shall be capable of being immediately secured. Centreboard, daggerboard trunks and the like shall not open into the interior of a hull except via a watertight maintenance hatch with the opening entirely above the Waterline Mo0,1,2 Mo3 3.02.2 Effective 1 January 2022: Structural Inspection - Consult the owner's manual for any instructions for keel bolt checking and relightening. The following inspection to be conducted by a qualified person externally with the boat out of the water. Check that there are no visible stress cracks particularly around the keel, hull/keel atatchnuct, hull appendages and other stress points, inside the hull, backing plates, bolting arrangements and keel floors. (See Appendix L - Model Keel and Rudder Inspection in accordance with 3.02.2 Within 24 months before the start of the race or after a grounding whichever is the	**		
 when not in use be stowed in conditions in which deterioration is minimised be readily accessible be of a type, size and capacity suitable and adequate for the intended use and size of the boat. 2.04.2 Heavy items shall be permanently installed or securely fastened SECTION 3 - STRUCTURAL FEATURES, STABILITY, FIXED EQUIPMENT A boat shall be/have: 3.01.1 Properly rigged, fully seaworthy and shall meet the OSR 3.01.2 Equiped with shrouds and at least one forestay that shall remain connected to the mast and the boat while racing (not applicable to boats with free- standing masts) 3.01.3 The forestay referenced above shall be sized and connected in a way that ensures it is capable of withstanding the full sailing loads independent of any headsail luff load capacity 3.02.1 Watertight and Structural Integrity of a Boat 3.02.1 Essentially watertight and all openings shall be capable of being immediately secured. Centreboard, daggerboard trunks and the like shall not open into the interior of a hull except via a watertight maintenance hatch with the opening entirely above the Waterline Mo0,1,2 3.02.2 Effective 1 January 2022: Structural Inspection - Consult the owner's manual for any instructions for keel bolt checking and re-tightening. The following inspection to be conducted by a qualified person externally with the boat out of the water. Check that there are no visible stress cracks particularly around the keel, hull/keel and Rudder Inspection Procedure) 3.02.3 Effective 1 January 2022: Evidence of a structural inspection in accordance with 3.02.2 within 24 months before the start of the race or after a grounding whichever is the later Mo0,1,2 3.03.1 If a monbull with a Primary Launch after 2009 less than 24 m (78-9') LH shall: i be designed, built and minitained in accordance with the requirements of ISO 12215 Category A 	**	· ·	
 be readily accessible be of a type, size and capacity suitable and adequate for the intended use and size of the boat. 2.04.2 Heavy items shall be permanently installed or securely fastened SECTION 3 - STRUCTURAL FEATURES, STABILITY, FIXED EQUIPMENT A boat shall be/have: 3.01 Strength of Build and Rig 3.01.1 Properly rigged, fully seaworthy and shall meet the OSR 3.01.2 Equipped with shrouds and at least one forestay that shall remain connected to the mast and the boat while racing (not applicable to boats with free-standing masts) 3.01.3 The forestay referenced above shall be sized and connected in a way that ensures it is capable of withstanding the full saling loads independent of any headsall luff load capacity 3.02.4 Watertight and Structural Integrity of a Boat 3.02.5 Effective 1 January 2022: Structural Inspection - Consult the owner's manual for any instructions for keel bolt checking and re-tightening. The following inspection to be conducted by a qualified person externally with the boat out of the water. Check that there are no visible stress cracks particularly around the keel, hull/keel attachment, hull appendages and other stress points, inside the hull, backing plates, bolting arrangements and keel floors. (See Appendix L - Model Keel and Rudder Inspection Procedure) Mo3 3.02.2 Effective 1 January 2022: Evidence of a structural inspection in accordance with 3.02.2 within 24 months before the start of the race or after a grounding whichever is the later Mo0,1,2 3.02.3 Effective 1 January 2022: Evidence of a structural inspection in accordance with 3.02.2 within 24 months before the start of the race or after a grounding whichever is the later Mo0,1,2 3.02.3 Effective 1 January 2022: Evidence of a structural inspection in accordance with 3.02.2 within 24 months before the start of the race or after a grounding whichever is the later	**	c)	
*** f) be of a type, size and capacity suitable and adequate for the intended use and size of the boat. *** 2.04.2 Heavy items shall be permanently installed or securely fastened SECTION 3 - STRUCTURAL FEATURES, STABILITY, FIXED EQUIPMENT A boat shall be/have: 3.01.1 *** 3.01.2 Equipped with shrouds and at least one forestay that shall remain connected to the mast and the boat while racing (not applicable to boats with free-standing masts) *** 3.01.3 The forestay referenced above shall be sized and connected in a way that ensures it is capable of withstanding the full sailing loads independent of any headsall luff load capacity *** 3.02.1 Watertight and Structural Integrity of a Boat 3.02.1 Essentially watertight and all openings shall be capable of being immediately secured. Centreboard, dagperboard trunks and the like shall not open into the interior of a hull except via a watertight maintenance hatch with the opening entirely above the Waterline Mo0,1,2 3.02.2 Effective 1 January 2022: Structural Inspection - Consult the owner's manual for any instructions for keel bolt checking and reflecting inspection to be conducted by a qualified person externally with the boat out of the water. Check that there are no visible stress cracks particularly around the keel, hull/keel attachment, hull appendages and other stress points, inside the hull, backing plates, botting arrangements and keel floors. (See Appendix L - Model Keel and Rudder Inspection Procedure) Mo3 3.02.2 Effective 1 Ja			
*** 2.04.2 Heavy items shall be permanently installed or securely fastened SECTION 3 - STRUCTURAL FEATURES, STABILITY, FIXED EQUIPMENT A boat shall be/have: 3.01 *** 3.01.1 Properly rigged, fully seaworthy and shall meet the OSR *** 3.01.1 Properly rigged, fully seaworthy and shall meet the OSR *** 3.01.2 Equipped with shrouds and at least one forestay that shall remain connected to the mast and the boat while racing (not applicable to boats with free- standing masts) *** 3.01.3 The forestay referenced above shall be sized and connected in a way that ensures it is capable of withstanding the full sailing loads independent of any headsail luff load capacity *** 3.02.1 Essentially watertight and all openings shall be capable of being immediately secured. Centreboard, daggerboard trunks and the like shall not open into the interior of a hull except via a watertight maintenance hatch with the opening entirely above the Waterline Mo0,1,2 3.02.2 Effective 1 January 2022: Structural Inspection - Consult the owner's manual for any instructions for keel bolt checking and re-tightening. The following inspection to be conducted by a qualified person externally with the boat out of the water. Check that there are no visible stress cracks particularly around the keel, hull/keel attachment, hull appendages and other stress points, inside the hull, backing plates, bolting arrangements and keel floors. (See Appendix L - Model Keel and Rudder Inspection Procedure) Mo3 3.02.2 Effec			
** 2.04.2 Heavy items shall be permanently installed or securely fastened SECTION 3 - STRUCTURAL FEATURES, STABILITY, FIXED EQUIPMENT A boat shall be/have: 3.01 3.01 Strength of Build and Rig ** 3.01.1 Properly rigged, fully seaworthy and shall meet the OSR ** 3.01.2 Equipped with shrouds and at least one forestay that shall remain connected to the mast and the boat while racing (not applicable to boats with free- standing masts) ** 3.01.3 The forestay referenced above shall be sized and connected in a way that ensures it is capable of withstanding the full salling loads independent of any headsail luff load capacity ** 3.02.1 Essentially watertight and all openings shall be capable of being immediately secured. Centreboard, daggerboard trunks and the like shall not open into the interior of a hull except via a watertight maintenance hatch with the opening entirely above the Waterline Mo0,1,2 3.02.2 Effective 1 January 2022: Structural Inspection - Consult the owner's manual for any instructions for keel bolt checking and re-lightening. The boltowing inspection to be conducted by a qualified person externally with the boat out of the water. Check that there are no visible stress cracks particularly around the keel, hull/keel attachment, hull appendages and other stress points, inside the hull, backing plates, bolting arrangements and keel floors. (See Appendix L - Model Keel and Rudder Inspection Procedure) Mo3 3.02.2 Effective 1 January 2022: Evidence of a structural inspection	**	f)	
A boat shall be/have: 3.01.1 Strength of Build and Rig *** 3.01.1 Properly rigged, fully seaworthy and shall meet the OSR *** 3.01.2 Equipped with shrouds and at least one forestay that shall remain connected to the mast and the boat while racing (not applicable to boats with free-standing masts) *** 3.01.3 The forestay referenced above shall be sized and connected in a way that ensures it is capable of withstanding the full sailing loads independent of any headsail luff load capacity *** 3.02.1 Essentially watertight and Structural Integrity of a Boat *** 3.02.1 Essentially watertight and all openings shall be capable of being immediately secured. Centreboard, daggerboard trunks and the like shall not open into the interior of a hull except via a watertight maintenance hatch with the opening entirely above the Waterline Mo0,1,2 3.02.2 Effective 1 January 2022: Structural Inspection - Consult the owner's manual for any instructions for keel bolt checking and re-tightening. The following inspection to be conducted by a qualified person externally with the boat out of the water. Check that there are no visible stress cracks particularly around the keel, hull/keel tlatchment, hull appendages and other stress points, inside the hull, backing plates, bolting arrangements and keel floors. (See Appendix L - Model Keel and Rudder Inspection Procedure) Mo3 3.02.2 Effective 1 January 2022: Su a haul-out within two years prior to the event, the owner or his/her representative shall inspect the integrity	**	2.04.2	
*** 3.01 Strength of Build and Rig *** 3.01.1 Properly rigged, fully seaworthy and shall meet the OSR *** 3.01.2 Equipped with shrouds and at least one forestay that shall remain connected to the mast and the boat while racing (not applicable to boats with free-standing masts) *** 3.01.3 The forestay referenced above shall be sized and connected in a way that ensures it is capable of withstanding the full sailing loads independent of any headsail luff load capacity ** 3.02.1 Watertight and Structural Integrity of a Boat *** 3.02.1 Essentially watertight and all openings shall be capable of being immediately secured. Centreboard, daggerboard trunks and the like shall not open into the interior of a hull except via a watertight maintenance hatch with the opening entirely above the Waterline Mo0,1,2 3.02.2 Effective 1 January 2022: Structural Inspection - Consult the owner's manual for any instructions for keel bolt checking and re-tightening. The following inspection to be conducted by a qualified person externally with the boat out of the water. Check that there are no visible stress cracks particularly around the keel, hull/keel attachment, hull appendages and other stress points, inside the hull, backing plates, botting arrangements and keel floors. (See Appendix L - Model Keel and Rudder Inspect toin incordance with 3.02.2 Mo3 3.02.2 Effective 1 January 2022: Evidence of a structural inspect on in accordance with 3.02.2 within 24 months before the start of the race or after a grounding whichever is helater <td></td> <td>SECTION</td> <td></td>		SECTION	
** 3.01.1 Properly rigged, fully seaworthy and shall meet the OSR ** 3.01.2 Equipped with shrouds and at least one forestay that shall remain connected to the mast and the boat while racing (not applicable to boats with free-standing masts) ** 3.01.3 The forestay referenced above shall be sized and connected in a way that ensures it is capable of withstanding the full sailing loads independent of any headsail luft load capacity ** 3.02 Watertight and Structural Integrity of a Boat ** 3.02.1 Essentially watertight and all openings shall be capable of being immediately secured. Centreboard, daggerboard trunks and the like shall not open into the interior of a hull except via a watertight maintenance hatch with the opening entirely above the Waterline Mo0,1,2 3.02.2 Effective 1 January 2022: Structural Inspection - Consult the owner's manual for any instructions for keel bolt checking and re-tightening. The following inspection to be conducted by a qualified person externally with the boat out of the water. Check that there are no visible stress cracks particularly around the keel, hull/keel attachment, hull appendages and other stress points, inside the hull, backing plates, bolting arrangements and keel floors. (See Appendix L - Model Keel and Rudder Inspection Procedure) Mo3 3.02.2 Effective 1 January 2022: Evidence of a structural inspect in accordance with 3.02.2 within 24 months before the start of the race or after a grounding whichever is the later Mo0,1,2 3.02.3 Effective 1 January 2022: Inspection after G		3.01	•
 ** 3.01.2 Equipped with shrouds and at least one forestay that shall remain connected to the mast and the boat while racing (not applicable to boats with free-standing masts) ** 3.01.3 The forestay referenced above shall be sized and connected in a way that ensures it is capable of withstanding the full sailing loads independent of any headsail luff load capacity ** 3.02 Watertight and Structural Integrity of a Boat ** 3.02.1 Essentially watertight and all openings shall be capable of being immediately secured. Centreboard, daggerboard trunks and the like shall not open into the interior of a hull except via a watertight maintenance hatch with the opening entirely above the Waterline Mo0,1,2 Mo0,1,2 3.02.2 Effective 1 January 2022: Structural Inspection - Consult the owner's manual for any instructions for keel bolt checking and re-tightening. The following inspection to be conducted by a qualified person externally with the boat out of the water. Check that there are no visible stress cracks particularly around the keel, hull/keel attachment, hull appendages and other stress points, inside the hull, backing plates, botting arrangements and keel floors. (See Appendix L - Model Keel and Rudder Inspection Procedure) Mo3 Mo4.2 Suc.2 Effective 1 January 2022: Evidence of a structural inspection in accordance with 3.02.2 within 24 months before the start of the race or after a grounding whichever is the later Mo0,1,2 Mo0,1,2 Mo0,1,2 Mo0,1,2 Mo0,1,2 Mo0,1,2 Suc.3 Effective 1 January 2022: Inspection after Grounding – an appropriately qualified person shall conduct an internal and external inspection after each unintentional grounding whichever is the later Mo0,1,2,3 Mo0,1,2 Mo0,1,2 Mo0,1,2 Mo0,1,2 Mull Construction Standards (Scantlings	**		
 to the mast and the boat while racing (not applicable to boats with free-standing masts) ** 3.01.3 The forestay referenced above shall be sized and connected in a way that ensures it is capable of withstanding the full sailing loads independent of any headsail luff load capacity 3.02 Watertight and Structural Integrity of a Boat ** 3.02.1 Essentially watertight and all openings shall be capable of being immediately secured. Centreboard, daggerboard trunks and the like shall not open into the interior of a hull except via a watertight maintenance hatch with the opening entirely above the Waterline Mo0,1,2 3.02.2 Effective 1 January 2022: Structural Inspection - Consult the owner's manual for any instructions for keel bolt checking and re-tightening. The following inspection to be conducted by a qualified person externally with the boat out of the water. Check that there are no visible stress cracks particularly around the keel, hull/keel attachment, hull appendages and other stress points, inside the hull, backing plates, bolting arrangements and keel floors. (See Appendix L - Model Keel and Rudder Inspection rocedure) Mo3 3.02.3 Effective 1 January 2022; at a haul-out within two years prior to the event, the owner or his/her representative shall inspect the integrity of the keel and rudder following the recommendations in Appendix L. Mo0,1,2 3.02.4 Effective 1 January 2022: Inspection after Grounding – an appropriately qualified person shall conduct an internal and external inspection after each unintentional grounding Mo0,1,2 3.03.1 If a monohull with a Primary Launch after 2009 Mo0,1,2 Mo0,1,2 a) less than 24 m (78·9") LH shall: be designed, built and maintained in accordance with the requirements of ISO 12215 Category A 	**		
 ** 3.01.3 The forestay referenced above shall be sized and connected in a way that ensures it is capable of withstanding the full sailing loads independent of any headsail luff load capacity 3.02 Watertight and Structural Integrity of a Boat ** 3.02.1 Essentially watertight and all openings shall be capable of being immediately secured. Centreboard, daggerboard trunks and the like shall not open into the interior of a hull except via a watertight maintenance hatch with the opening entirely above the Waterline Mo0,1,2 Mo0,1,2 3.02.2 Effective 1 January 2022: Structural Inspection - Consult the owner's manual for any instructions for keel bolt checking and re-tightening. The following inspection to be conducted by a qualified person externally with the boat out of the water. Check that there are no visible stress cracks particularly around the keel, hull/keel attachment, hull appendages and other stress points, inside the hull, backing plates, bolting arrangements and keel floors. (See Appendix L - Model Keel and Rudder Inspection Procedure) Effective 1 January 2022; truder of a structural inspection in accordance with 3.02.2 within 24 months before the start of the race or after a grounding whichever is the later Mo0,1,2 Mo1,1 If a monobull with a Primary Launch after 2009 a) less than 24 m (78'-9'') LH shall:			• • • • •
 ensures it is capable of withstanding the full sailing loads independent of any headsail luff load capacity 3.02 Watertight and Structural Integrity of a Boat 3.02.1 Essentially watertight and all openings shall be capable of being immediately secured. Centreboard, daggerboard trunks and the like shall not open into the interior of a hull except via a watertight maintenance hatch with the opening entirely above the Waterline Mo0,1,2 3.02.2 Effective 1 January 2022: Structural Inspection - Consult the owner's manual for any instructions for keel bolt checking and re-tightening. The following inspection to be conducted by a qualified person externally with the boat out of the water. Check that there are no visible stress cracks particularly around the keel, hull/keel attachment, hull appendages and other stress points, inside the hull, backing plates, bolting arrangements and keel floors. (See Appendix L - Model Keel and Rudder Inspection Procedure) Mo3 3.02.2 Effective 1 January 2023, at a haul-out within two years prior to the event, the owner or his/her representative shall inspect the integrity of the keel and rudder following the recommendations in Appendix L. Mo0,1,2 3.02.4 Effective 1 January 2022: Evidence of a structural inspection in accordance with 3.02.2 within 24 months before the start of the race or after a grounding whichever is the later Mo0,1,2,3 3.02.4 Effective 1 January 2022: Inspection after Grounding – an appropriately qualified person shall conduct an internal and external inspection after each unintentional grounding 3.03 Hull Construction Standards (Scantlings) Mo0,1,2 a) less than 24 m (78'-9") LH shall: i be designed, built and maintained in accordance with the requirements of ISO 12215 Category A 	**	3.01.3	- · · · · · · · · · · · · · · · · · · ·
3.02Watertight and Structural Integrity of a Boat**3.02.1Essentially watertight and all openings shall be capable of being immediately secured. Centreboard, daggerboard trunks and the like shall not open into the interior of a hull except via a watertight maintenance hatch with the opening entirely above the WaterlineMo0,1,23.02.2Effective 1 January 2022: Structural Inspection - Consult the owner's manual for any instructions for keel bolt checking and re-tightening. The following inspection to be conducted by a qualified person externally with the boat out of the water. Check that there are no visible stress cracks particularly around the keel, hull/keel attachment, hull appendages and other stress points, inside the hull, backing plates, bolting arrangements and keel floors. (See Appendix L - Model Keel and Rudder Inspection Procedure)Mo33.02.2Effective 1 January 2022: Evidence of a structural inspect the integrity of the keel and rudder following the recommendations in Appendix L.Mo0,1,23.02.3Effective 1 January 2022: Evidence of a structural inspection in accordance with 3.02.2 within 24 months before the start of the race or after a grounding whichever is the laterMo0,1,2,33.02.4Effective 1 January 2022: Inspection after Grounding – an appropriately qualified person shall conduct an internal and external inspection after each unintentional groundingMo0,1,23.03.1If a monohull with a Primary Launch after 2009 less than 24 m (78'9") LH shall: i be designed, built and maintained in accordance with the requirements of ISO 12215 Category A			ensures it is capable of withstanding the full sailing loads independent of any
 ** 3.02.1 Essentially watertight and all openings shall be capable of being immediately secured. Centreboard, daggerboard trunks and the like shall not open into the interior of a hull except via a watertight maintenance hatch with the opening entirely above the Waterline Mo0,1,2 3.02.2 Effective 1 January 2022: Structural Inspection - Consult the owner's manual for any instructions for keel bolt checking and re-tightening. The following inspection to be conducted by a qualified person externally with the boat out of the water. Check that there are no visible stress cracks particularly around the keel, hull/keel attachment, hull appendages and other stress points, inside the hull, backing plates, bolting arrangements and keel floors. (See Appendix L - Model Keel and Rudder Inspection Procedure) Mo3 3.02.2 Effective 1 January 2023, at a haul-out within two years prior to the event, the owner or his/her representative shall inspect the integrity of the keel and rudder following the recommendations in Appendix L. Mo0,1,2 3.02.3 Effective 1 January 2022: Evidence of a structural inspection in accordance with 3.02.2 within 24 months before the start of the race or after a grounding whichever is the later Mo0,1,2,3 3.03.4 Hull Construction Standards (Scantlings) Mo0,1,2 Mo0,1,2 a) less than 24 m (78'-9'') LH shall: i be designed, built and maintained in accordance with the requirements of ISO 12215 Category A 		3.02	
 Mo0,1,2 Mo0,1,2 3.02.2 Effective 1 January 2022: Structural Inspection - Consult the owner's manual for any instructions for keel bolt checking and re-tightening. The following inspection to be conducted by a qualified person externally with the boat out of the water. Check that there are no visible stress cracks particularly around the keel, hull/keel attachment, hull appendages and other stress points, inside the hull, backing plates, bolting arrangements and keel floors. (See Appendix L - Model Keel and Rudder Inspection Procedure) Mo3 3.02.2 Effective 1 January 2023: Evidence of a structural inspection in accordance with 3.02.2 within 24 months before the start of the race or after a grounding whichever is the later Mo0,1,2 3.02.4 Effective 1 January 2022: Inspection after Grounding – an appropriately qualified person shall conduct an internal and external inspection after each unintentional grounding Mo0,1,2 3.03.1 If a monohull with a Primary Launch after 2009 less than 24 m (78'-9'') LH shall: i be designed, built and maintained in accordance with the requirements of ISO 12215 Category A 	**		
 Mo0,1,2 3.02.2 Effective 1 January 2022: Structural Inspection - Consult the owner's manual for any instructions for keel bolt checking and re-tightening. The following inspection to be conducted by a qualified person externally with the boat out of the water. Check that there are no visible stress cracks particularly around the keel, hull/keel attachment, hull appendages and other stress points, inside the hull, backing plates, bolting arrangements and keel floors. (See Appendix L - Model Keel and Rudder Inspection Procedure) Mo3 3.02.2 Effective 1 January 2023, at a haul-out within two years prior to the event, the owner or his/her representative shall inspect the integrity of the keel and rudder following the recommendations in Appendix L. Mo0,1,2 3.02.3 Effective 1 January 2022: Evidence of a structural inspection in accordance with 3.02.2 within 24 months before the start of the race or after a grounding whichever is the later Mo0,1,2,3 3.03.1 If a monohull with a Primary Launch after 2009 Also and Hull Construction Standards (Scantlings) If a monohull with a Primary Launch after 2009			
 Mo0,1,2 3.02.2 Effective 1 January 2022: Structural Inspection - Consult the owner's manual for any instructions for keel bolt checking and re-tightening. The following inspection to be conducted by a qualified person externally with the boat out of the water. Check that there are no visible stress cracks particularly around the keel, hull/keel attachment, hull appendages and other stress points, inside the hull, backing plates, bolting arrangements and keel floors. (See Appendix L - Model Keel and Rudder Inspection Procedure) Mo3 3.02.2 Effective 1 January 2023, at a haul-out within two years prior to the event, the owner or his/her representative shall inspect the integrity of the keel and rudder following the recommendations in Appendix L. Mo0,1,2 3.02.3 Effective 1 January 2022: Evidence of a structural inspection in accordance with 3.02.2 within 24 months before the start of the race or after a grounding whichever is the later Mo0,1,2,3 Mo0,1,2 A.03 If a monohull with a Primary Launch after 2009 less than 24 m (78'-9'') LH shall: be designed, built and maintained in accordance with the requirements of ISO 12215 Category A 			the interior of a hull except via a watertight maintenance hatch with the
 Mo3 Mo3 3.02.2 Effective 1 January 2022: Evidence of a structural inspection in accordance with 3.02.2 within 24 months before the start of the race or after a grounding whichever is the later Mo0,1,2 Mo0,1,2 Mo0,1,2 Mo0,1,2 Mo0,1,2 Mo0,1,2 Mo1 Mo0,1,2 Mo3,1,2 Mo4,1,2 Mu1 Construction Standards (Scantlings) Mu3 Mu3 Mu3 Mu4 <	Mo0 1 2	2 02 2	
 Mo3 Mo3 3.02.2 Effective 1 January 2023, at a haul-out within two years prior to the event, the owner or his/her representative shall inspect the integrity of the keel and rudder following the recommendations in Appendix L. Mo0,1,2 Mo0,1,2,3 Mo0,1,2 Mo0,1,2 Mo0,1,2 Mo0,1,2 Mo1,1,2 Mo3,1,2 Mo1,1,2 Mo3,1,2 Mo3,1,2 Mo1,1,2 Mo3,1,2 Mo3,1,2 Mo3,1,2 Mo3,1,2 Mo3,1,2 Mo3,1,2 Mo4,1,2 Mo4,1,2 Mo4,1,2 Mo5,1,2 Mo5,1,2 Mo5,1,2 Mo5,1,2 Mo6,1,2 Mo11 Mo11 Mo11	1400,1,2	5.02.2	
 Mo3 Mo3 3.02.2 Effective 1 January 2023, at a haul-out within two years prior to the event, the owner or his/her representative shall inspect the integrity of the keel and rudder following the recommendations in Appendix L. Mo0,1,2 Mo0,1,2 Mo0,1,2,3 Mo0,1,2 Mo0,1,2 Mo1 Mo0,1,2 Mo1 Mo1 Mo0,1,2 Mo2,1,2 Mo3 Mo3 Mo3 Mo3 Mo4,1,2 Mo4,1,2 Mo4,1,2 Mo5,1,2 Mo4,1,2 Mo5,1,2 Mo5,1,2 Mo5,1,2 Mo6,1,2 Mo5,1,2 Mo6,1,2 Mo6,1,2 Mo5,1,2 Mo5,1,2 Mo5,1,2 Mo4,1,2 Mo5,1,2 Mu5,1 Mu5,1 Mu5,1			
 Mo3 3.02.2 Effective 1 January 2023, at a haul-out within two years prior to the event, the owner or his/her representative shall inspect the integrity of the keel and rudder following the recommendations in Appendix L. Mo0,1,2 Mo0,1,2 Mo0,1,2,3 Mo0,1,2 Mo0,1,2 Mo1 Mo0,1,2 Mo1 Mo0,1,2 Mo2,1,2 Mo3 Mo3 Mo3,1,2 Mo3,1,2 Mo4,1,2 Mo4,1,2 Mo5,1,2 Mo4,1,2 Mo5,1,2 Mo5,1,2 Mo5,1,2 Mo6,1,2 Mo6,1,2 Mo6,1,2 Mo6,1,2 Mo6,1,2 Mo6,1,2 Mo1 Mo1 Mo1 Mo2 Mo1 Mo2 Mo3 Mo3 Mo4 Mo5 Mo5 Mo5 Mo5 Mo5 Mo6 Mu1 Mu1 Mu1 Mu1 Mu1 Mu1 Mu2 Mu2 Mu2 Mu2 Mu3 Mu3			
Mo33.02.2Effective 1 January 2023, at a haul-out within two years prior to the event, the owner or his/her representative shall inspect the integrity of the keel and rudder following the recommendations in Appendix L.Mo0,1,23.02.3Effective 1 January 2022: Evidence of a structural inspection in accordance with 3.02.2 within 24 months before the start of the race or after a grounding whichever is the laterMo0,1,2,33.02.4Effective 1 January 2022: Inspection after Grounding – an appropriately qualified person shall conduct an internal and external inspection after each unintentional groundingMo0,1,23.03.1If a monohull with a Primary Launch after 2009 less than 24 m (78'-9") LH shall: iMo0,1,2a)less than 24 m (78'-9") LH shall: iibe designed, built and maintained in accordance with the requirements of ISO 12215 Category A			
Mo33.02.2Effective 1 January 2023, at a haul-out within two years prior to the event, the owner or his/her representative shall inspect the integrity of the keel and rudder following the recommendations in Appendix L.Mo0,1,23.02.3Effective 1 January 2022: Evidence of a structural inspection in accordance with 3.02.2 within 24 months before the start of the race or after a grounding whichever is the laterMo0,1,2,33.02.4Effective 1 January 2022: Inspection after Grounding – an appropriately qualified person shall conduct an internal and external inspection after each unintentional groundingMo0,1,23.03.1If a monohull with a Primary Launch after 2009 less than 24 m (78'-9") LH shall: iNo0,1,2a)less than 24 m (78'-9") LH shall: iibe designed, built and maintained in accordance with the requirements of ISO 12215 Category A			
 Mo0,1,2 Mo0,1,2 Mo0,1,2 Mo0,1,2 Mo0,1,2,3 Effective 1 January 2022: Evidence of a structural inspection in accordance with 3.02.2 within 24 months before the start of the race or after a grounding whichever is the later Mo0,1,2,3 Mo0,1,2,3 Mo0,1,2 Mo0,1,2<!--</td--><td></td><td></td><td></td>			
Mo0,1,23.02.3Effective 1 January 2022: Evidence of a structural inspection in accordance with 3.02.2 within 24 months before the start of the race or after a grounding whichever is the laterMo0,1,2,33.02.4Effective 1 January 2022: Inspection after Grounding – an appropriately qualified person shall conduct an internal and external inspection after each unintentional groundingMo0,1,23.03Hull Construction Standards (Scantlings)Mo0,1,23.03.1If a monohull with a Primary Launch after 2009 less than 24 m (78'-9") LH shall: iibe designed, built and maintained in accordance with the requirements of ISO 12215 Category A	MO3	3.02.2	
Mo0,1,23.02.3Effective 1 January 2022: Evidence of a structural inspection in accordance with 3.02.2 within 24 months before the start of the race or after a grounding whichever is the laterMo0,1,2,33.02.4Effective 1 January 2022: Inspection after Grounding – an appropriately qualified person shall conduct an internal and external inspection after each unintentional groundingMo0,1,23.03Hull Construction Standards (Scantlings)Mo0,1,23.03.1If a monohull with a Primary Launch after 2009 less than 24 m (78'-9") LH shall: iibe designed, built and maintained in accordance with the requirements of ISO 12215 Category A			
Mo0,1,2,33.02.4with 3.02.2 within 24 months before the start of the race or after a grounding whichever is the laterMo0,1,2,33.02.4Effective 1 January 2022: Inspection after Grounding – an appropriately qualified person shall conduct an internal and external inspection after each unintentional groundingMo0,1,23.03Hull Construction Standards (Scantlings)Mo0,1,23.03.1If a monohull with a Primary Launch after 2009 less than 24 m (78'-9") LH shall: be designed, built and maintained in accordance with the requirements of ISO 12215 Category A	Mo0 1 2	3 02 3	
Mo0,1,2,33.02.4Effective 1 January 2022: Inspection after Grounding – an appropriately qualified person shall conduct an internal and external inspection after each unintentional groundingMo0,1,23.03Hull Construction Standards (Scantlings)Mo0,1,23.03.1If a monohull with a Primary Launch after 2009 less than 24 m (78'-9") LH shall: be designed, built and maintained in accordance with the requirements of ISO 12215 Category A	100/1/2	0.02.0	
Mo0,1,2 Mo0,1,23.03 a)Hull Construction Standards (Scantlings) If a monohull with a Primary Launch after 2009 less than 24 m (78'-9") LH shall: be designed, built and maintained in accordance with the requirements of ISO 12215 Category A			grounding whichever is the later
Mo0,1,2 Mo0,1,23.03.1 a)If a monohull with a Primary Launch after 2009 less than 24 m (78'-9") LH shall: be designed, built and maintained in accordance with the requirements of ISO 12215 Category A	Mo0,1,2,3	3.02.4	Effective 1 January 2022: Inspection after Grounding – an appropriately
3.03Hull Construction Standards (Scantlings)Mo0,1,23.03.1If a monohull with a Primary Launch after 2009Mo0,1,2a)less than 24 m (78'-9") LH shall: be designed, built and maintained in accordance with the requirements of ISO 12215 Category A			
Mo0,1,23.03.1If a monohull with a Primary Launch after 2009Mo0,1,2a)less than 24 m (78'-9") LH shall: be designed, built and maintained in accordance with the requirements of ISO 12215 Category A		2.02	
Mo0,1,2a)less than 24 m (78'-9") LH shall: be designed, built and maintained in accordance with the requirements of ISO 12215 Category A	Mo0 1 2		
i be designed, built and maintained in accordance with the requirements of ISO 12215 Category A			•
ISO 12215 Category A		i	
ii have a World Sailing / ISAF building plan review certificate issued from a			
		ii	have a World Sailing / ISAF building plan review certificate issued from a

		notified body recognized by World Sailing, unless higher classification has
		been obtained from a Classification Society recognised by World Sailing.
		World Sailing will publish a list of waived plan review certificates.
Mo0,1,2	b)	24 m (78'-9") LH and greater shall be designed, built and maintained in
		accordance with the requirements of a Classification Society recognized by
M-0 1 2		World Sailing
Mo0,1,2	c)	have a Builder's Declaration signed and dated by the builder to confirm the
		boat is built in accordance with the reviewed plans. In cases when a builder no longer exists, a race organizer or class rules may accept a signed
		statement by a naval architect or other person familiar with the
		requirements of above in lieu of the Builder's Declaration, and
Mo0,1,2	d)	have an additional World Sailing/ISAF certificate of building plan review in
1100,1,2	u)	accordance with a) or b) and c) above for any significant repair of
		modification to the hull, deck, coachroof, keel or appendages.
MoMu0,1,2	3.03.2	A monohull with Primary Launch between 1987 and 2010, and all multihulls,
, ,		shall have been designed, built, maintained, modified or repaired in
		accordance with the requirements of:
Mo0,1,2	a)	OSR 3.03.1, or
Mo0,1,2	b)	the ABS Guide for Building and Classing Offshore Yachts and have on board
		either an ABS certificate of plan approval, or written statements signed by
		the designer and builder confirming that they have respectively designed
		and built the boat in accordance with the ABS Guide, or
MoMu0,1,2	c)	the EC Recreational Craft Directive for Category A having obtained the CE
	ط)	mark, or
MoMu0,1,2	d)	ISO 12215 Category A, with written statements signed by the designer and builder confirming that they have respectively designed and built the boat in
		accordance with the ISO standard, and
MoMu0,1,2	e)	have written statements or approvals in accordance with a), or b) or c) and
1101100,1,2	0)	d) above for all significant repairs or modifications to the hull, deck, coach
		roof, keel or appendages, on board, except
MoMu0,1,2	f)	that a race organizer or class rules may accept, when that described in a),
, ,	,	b), c), d) or e) above is not available, the signed statement by a naval
		architect or other person familiar with the standards listed above that the
		boat fulfils these requirements
	3.04	Stability - Monohulls
Mo0,1,2	3.04.1	Able to demonstrate compliance with ISO 12217-2* design category A or
		higher, either by EC Recreational Craft Directive certification having obtained
Maa	2 0 4 1	the CE mark or the designer's declaration
Mo3	3.04.1	Able to demonstrate compliance with ISO 12217-2* design category B or higher, either by EC Recreational Craft Directive certification having obtained
		the CE mark or the designer's declaration
Mo0,1,2,3		* The latest effective version of ISO 12217-2 should be used unless the boat
		was already designed to a previous version
Mo0,1,2,3	3.04.2	Where compliance in accordance with 3.04.1 cannot be demonstrated, able
		to demonstrate either:
Mo0,1,2	a) i	a STIX value not less than 32; and
Mo0,1,2	ii	AVS not less than 130 - $0.002*m$, but always >= 100° , (where "m" is the
		mass of the boat in the minimum operating condition as defined by ISO
		12217-2); and
Mo0,1,2	iii	a minimum righting energy m*AGZ>172000 (where AGZ is the positive area
		under the righting lever curve in the minimum operating condition,
Mo3	2) i	expressed in kg metre degrees from upright to AVS); or
Mo3	a) i ii	a STIX value not less than 23; and AVS not less than 130 - 0.005*m, but always >= 95°, (where "m" is the
1105	"	mass of the boat in the minimum operating condition as defined by ISO
		12217-2); and
Mo3	iii	a minimum righting energy not less than m*AGZ>57000 (where AGZ is the
	-	

		positive area under the righting lever curve in the minimum operating
		condition, expressed in kg metre degrees from upright to AVS); or
Mo0	b)	Stability Index in ORC Rating System of not less than 120; or
Mo1	b)	Stability Index in ORC Rating System of not less than 115; or
Mo2	b)	Stability Index in ORC Rating System of not less than 110; or
Mo3	b)	Stability Index in ORC Rating System of not less than 103; or
Mo0,1	c)	IRC SSS Base value of not less than 35
Mo2	c)	IRC SSS Base value of not less than 28
Mo3 Mo0	c) 3.04.3	IRC SSS Base value of not less than 15 Capable of self-righting from an inverted position with or without reasonable
MOU	3.04.5 3.05	intervention from the crew and independent of the condition of the rig Stability and Flotation - Multihulls
Mu0,1,2,3,4	3.05.1	Watertight bulkheads and compartments (which may include permanently
		installed flotation material) in each hull, to ensure that the boat is effectively unsinkable and capable of floating in a stable position with at least half the length of one hull flooded (see OSR 3.13.2)
Mu0,1,2,3,4	3.05.2	Transverse watertight bulkheads at intervals of not more than 4 m (13'-3")
		in every hull without accommodation if with a First Launch after 1998
Mu0,1,2,3,4	3.05.3	Designed and built to resist capsize
	3.06	Exits - Monohulls
Mo0,1,2,3,4	3.06.1	At least two exits if 8.5 m (28') LH and greater and with a Primary Launch
		after 1994. One exit shall be located forward of the foremost mast except
M-0 1 2 2 4	2 0 6 2	where structural features prevent its installation
Mo0,1,2,3,4	3.06.2 a)	The following minimum clear hatch openings if First Launch after 2013: a circular hatch with diameter 450 mm (18"); or
Mo0,1,2,3,4 Mo0,1,2,3,4	b)	any other shape with minimum dimension of 380 mm (15") and minimum
1100,1,2,3,1	5)	area of 0.18 m^2 (1.9 ft ²) (see figure 1)
Mo0,1,2,3,4		
	3.07	- Measurements of Minimum Clear Opening Exits and Escape Hatches - Multihulls
Μυθ 1 2 2	3.07.1	Exits At least two exits in each hull which contains accommodations
Mu0,1,2,3 Mu4		At least two exits in each hull which contains accommodations if 8 m (26'-
i i u i		3") LH and greater
	3.07.2	Escape Hatches, Underside Clipping Points & Handholds
Mu0,1,2,3,4	a)	If 12 m (39'-4") LH and greater each hull which contains accommodation:
Mu0,1,2,3,4	i	an escape hatch for access to and from the hull in the event of an inversion;
Mu0,1,2,3,4	ii	a minimum clearance diameter through each escape hatch of 450 mm (18")
		or when an escape hatch is not circular, sufficient clearance to allow a
		crewmember to pass through fully clothed on boats if First Launch after 2002
Mu0,1,2,3,4	iii	each escape hatch above the waterline when the boat is inverted;
Mu0,1,2,3,4	iv	each escape hatch at or near the midships station if First Launch after 2000
Mu0,1,2,3,4	v	each escape hatch on the side nearest the vessel's central axis for a
		catamaran if First Launch after 2002
Mu0,1,2,3,4	b)	if a trimaran at least two escape hatches in compliance with the dimensions
Mu0,1	c)	in OSR 3.07.2 a) ii if 12 m (39'-4") LH and greater if First Launch after 2002 if a trimaran at least one escape hatch in compliance with the dimensions in
Huo, I	C)	OSR 3.07.2 a) ii if less than 12 m (39'-4") LH if First Launch after 2002
Mu0,1,2,3,4	d)	each escape hatch shall have been opened both from inside and outside
		· ·

		within 6 months prior to the race
Mu0,1,2,3,4	e)	appropriate handholds/clipping points on the underside sufficient for all crew
	- /	(on a trimaran these shall be around the central hull)
Mu0,1,2,3,4	f)	a catamaran with a central nacelle first launched after 2002 shall have on
		the underside around the central nacelle, handholds of sufficient capacity to
		enable all persons on board to hold on and/or clip on securely
Mu2,3,4	3.07.3	if less than $12 \text{ m} (39'-4'')$ LH either escape hatches in compliance with OSR
M. 2 2 4	->	3.07.2 a), b) and c) or:
Mu2,3,4	a)	in each hull which contains accommodation, a station where an emergency hatch may be cut. The cutting line shall be clearly marked both inside and
		outside with an outline and the words "ESCAPE CUT HERE", and
Mu2,3,4	b)	tools suitable for cutting the emergency hatch, ready for instant use,
1102/071	5)	adjacent to the cutting site. Each tool shall be secured to the vessel by a
		lanyard.
	3.08	Hatches & Companionways
**	3.08.1	Hatch covers forward of the maximum beam station shall not open toward
		the interior of the boat, except hatches in the side of a coachroof or ports
		having an area of less than 0.071 m^2 (110 in ²)
**	3.08.2	A hatch, including a hatch over a locker shall be:
**	a)	permanently attached and capable of being firmly shut immediately and
Mo0,1,2,3,4	b)	remaining firmly shut in a 180° capsize above the water when the boat is heeled 90°
Mo0,1,2,3,4 Mo0,1,2,3,4	D)	A boat may have a maximum of two hatches on each side of centerline that
1100,1,2,0,1		do not conform to the requirement in b), provided that the opening of each
		is less than 0.071^2 m (110 in ²)
**	3.08.3	Hatches not conforming with 3.08.1 and 3.08.2 shall be clearly labelled and
		used in accordance with the following instruction "NOT TO BE OPENED AT
		SEA"
**	3.08.4	Companionway hatches:
**	a)	fitted with a strong securing arrangement which shall be operable from the
**	L)	exterior and interior even when the boat is inverted
**	b) i	blocking devices: capable of being retained in position with the hatch open or shut
**	ï	secured to the boat (e.g. by lanyard) for the duration of the race
**	iii	permit exit in the event of inversion
Mo0,1,2,3,4	3.08.5	if a monohull with Open Cockpit(s):
Mo0,1,2,3,4	a)	a companionway sill that does not extend below the local sheerline; or
Mo0,1,2,3,4	b)	a companionway in full compliance with ISO 11812 category A
Mo0,1,2,3,4	3.08.6	if a monohull with Contained Cockpit(s) where the companionway extends
		below the local sheerline, panels capable of blocking the companionway up
	2 00 7	to the level of the local sheerline whilst giving access to the interior.
Mu0,1,2,3,4	3.08.7	if a multihull with a companionway hatch extending below the local sheerline either:
Mu0,1,2,3,4	a)	have a minimum sill height of 300 mm (12") and be capable of being
1100/1/2/0/1	u)	blocked off up to the level of the local sheerline whilst giving access to the
		interior with the blocking device(s) in place; or
Mu0,1,2,3	b)	be in compliance with ISO 11812 to design category A
Mu4	b)	be in compliance with ISO 11812 to design category B
	3.09	Cockpits
**	3.09.1	Cockpits that self-drain quickly by gravity at all angles of heel and are
**	2 00 2	permanently incorporated as an integral part of the boat
	3.09.2	A cockpit sole at least 2% LWL above the waterline (or in IMS boats with First Launch before 2003, at least 2% L above the waterline)
**	3.09.3	A bow, lateral, central or stern well is a cockpit for the purposes of OSR 3.09
	3.09.3	Cockpit Volume
**		The maximum combined volume below lowest coamings of all contained
		cockpits shall be:

MoMu0,1	a)	primary launch before April 1992: 6% (LWL x maximum beam x freeboard
MoMu2,3,4	a)	abreast the cockpit) primary launch before April 1992: 9% (LWL x maximum beam x freeboard abreast the cockpit)
**	b)	primary launch after March 1992 as above for the appropriate category except that "lowest coamings" shall not include any aft of the FA station and no extension of a cockpit aft of the working deck shall be included in calculation of cockpit volume
	3.09.5	Cockpit Drains
**		Cockpit drain cross section area of unobstructed openings (after allowance for screens if fitted) shall be at least that of:
**	a)	$2 \times 25 \text{ mm} (1'')$ diameter or equivalent for a boat less than 8.5 m (28') LH
**	b)	4 x 20 mm (3/4") diameter or equivalent for a boat 8.5 m (28') LH or greater
	3.10	Sea Cocks or Valves
**		Permanently installed sea cocks or valves on all through-hull openings below the waterline except for integral deck scuppers and instrument through-hulls
	3.11	Sheet Winches
**		Sheet winches mounted in such a way that an operator is not required to be
		substantially below deck
**	3.12	Mast Step The heel of a keel stepped mast securely fastened to the mast step or
		adjoining structure
	3.13	Watertight Bulkheads
Mo0Mu0,1,2,3,4	3.13.1	Either a watertight "crash" bulkhead within 15% of LH from the bow and abaft the forward end of LWL, or permanently installed closed-cell foam
		buoyancy effectively filling the forward 30% LH of the hull
Mo0Mu0,1,2,3,4	3.13.2	Any required watertight bulkhead to be strongly built to take a full head of water pressure without allowing any leakage into the adjacent compartment
Mo0	3.13.3	At least two watertight transverse main bulkheads in addition to any bulkheads positioned within the forward and aft 15% of LH
Mo0	3.13.4	Outside deck access for inspection and pumping shall be provided to every watertight compartment terminated by a hull section bulkhead, except that deck access to extreme end "crash" compartments is not required
Mo0	3.13.5	An access hatch in every required watertight bulkhead (except a "crash" bulkhead). The access hatch shall have means of watertight closure permanently attached to the main panel, or lid, or cover of the hatch. The closure shall not require tools to operate
**	3.14	Pulpits, Stanchions, Lifelines The perimeter of the deck surrounded by system of lifelines and pulpits as
	3.14.1	follows:
**	a)	Continuous lifelines fixed only at (or near) the bow and stern. However a gate on each side of a boat is permitted. Except at its end fittings and at gates, the movement of a lifeline in a fore-and-aft direction shall not be constrained. Temporary sleeving shall not modify tension in the lifeline.
**	b)	Minimum heights of lifelines and pulpit rails above the working deck and vertical openings:
**	i	upper: 600 mm (24")
**	ii	intermediate: 230 mm (9")
**	iii	vertical opening: no greater than 380 mm (15") except that on a boat with a Primary Launch before 1993 where it shall be no greater than 560 mm (22")
MoMu3,4	iv	a boat less than 8.5 m (28') LH may use a single lifeline system with a height between 450 mm (18") and 560 mm (22")
**	c)	Lifelines permanently supported at intervals of not more than 2.2 m (7'-2 $1/2''$) and shall not pass outboard of supporting stanchions
**	d)	Pulpit and stanchion bases permanently installed with pulpits and stanchions mechanically retained in their bases
		mechanically relatived in their Dases

** The outside of pulpit and stanchion base tubes no further inboard from the e) edge of the working deck than 5% of maximum beam or 150 mm (6"), whichever is greater, nor further outboard than the edge of the working deck ** f) Stanchions straight and vertical except that: ** within the first 50 mm (2") from the deck, stanchions shall not be displaced i horizontally from the point at which they emerge from the deck or stanchion base by more than 10 mm (3/8") ** stanchions may be angled to not more than 10° from vertical at any point ii above 50 mm (2") from the deck A bow pulpit may be open provided the opening between the pulpit and any ** g) part of the boat does not exceed 360 mm (14") ** Ø360 mm Figure 2 - Diagram Showing Pulpit Opening ** Lifelines may terminate at or pass through adequately braced stanchions set h) inside and overlapping the bow pulpit ** When a deflecting force of 4 kg (8.8 #) is applied to a lifeline at the midi) point of the longest span between supports that are aft of the mast, the deflection shall not exceed: ** i 50 mm (2") for an upper or single lifeline ** 120 mm (4 $\frac{3}{4}$ ") for an intermediate lifeline ii 3.14.2 Special Requirements for Pulpits, Stanchions, Lifelines on **Multihulls** Mu0,1,2,3,4 a) When on a boat it is impractical to precisely follow OSR regarding pulpits, stanchions, lifelines, the regulations for monohulls shall be followed as closely as possible 3.14.3 Spare number 3.14.4 Spare number 3,14.5 Spare number 3.14.6 Lifeline Specifications Lifelines of stranded stainless steel wire Mo0,1,2,3 a) Mo4Mu** Lifelines of either: a) Mo4Mu** stranded stainless steel wire i Mo4Mu** ii HMPF ** The minimum diameter is specified in table 8 below b) ** Stainless steel lifelines shall be uncoated and used without close-fitting c) sleeving, however, temporary sleeving may be fitted provided it is regularly removed for inspection. ** A lanyard of synthetic rope may be used to secure lifelines provided the gap d) it closes does not exceed 100 mm (4"). This lanyard shall be replaced annually ** All components of the lifeline enclosure system shall have a breaking e) strength no less than the lifeline

Mo4Mu**

f)

When HMPE is used, it shall be protected from chafe and spliced in accordance with the manufacturer's recommended procedures Table 8

**		accordance with the Table 8	e manufacturer's recomme	nded procedures
	LH	Wire Min. lifeline diameter	HMPE rope (Single braid) min. lifeline diameter	HMPE Core (Braid on braid) min. lifeline diameter
	under 8.5m (28	3mm (1/8") 3')	4mm (5/32")	4mm (5/32")
	8.5m - 13m	4mm (5/32")	5mm (3/16")	5mm (3/16")
	over 13r (42' 8")	n 5mm (3/16")	5mm (3/16")	5mm (3/16")
	3.15	Multihull Nets or	Trampolines	
Mu0,1,2,3,4	3.15.1		d "trampoline" are interch	angeable. A net shall be:
Mu0,1,2,3,4	a)	essentially horizonta	al	-
Mu0,1,2,3,4	b)	made from durable	woven webbing, water pe	rmeable fabric, or mesh with
		openings not larger	than 5 cm (2") in any dim	nension. Attachment points
		shall be planned to	avoid chafe. The junction	between a net and a boat shall
		present no risk of fo	bot trapping	
Mu0,1,2,3,4	c)	solidly fixed at regu	lar intervals on transverse	and longitudinal support lines
		and shall be fine-sti	tched to a bolt rope	
Mu0,1,2,3,4	d)	able to carry the ful	I weight of the crew either	r in normal working conditions
		at sea or in case of	capsize when the boat is i	nverted.
	3.15.2		ouble Crossbeams	
				e nets on each side covering:
Mu0,1,2,3,4	a)		the crossbeams, central h	
Mu0,1,2,3,4	b)			tral pulpit, the mid-point of
			eam, and the intersection	of the crossbeam and the
		central hull	I by the afterment part of	the codupit or steering position
Mu0,1,2,3,4	c)			the cockpit or steering position ach after crossbeam, and the
			rossbeam and the central	
Mu0,1,2,3,4	d)			kpit coamings and/or lifelines
, , , ,	,			height requirements in OSR
		3.14	.,	5
	3.15.3	Trimarans with S	ingle Crossbeams	
Mu0,1,2,3,4				e nets between the central hull
			on each side between two	
				er, respectively to the aft end
				termost point of the cockpit or
		51	the central hull (whicheve	er is furthest aft)
	3.16	Catamarans		
Mu0,1,2,3,4	3.16.1		ave nets covering the area	a defined:
Mu0,1,2,3,4	3.16.1 a)	laterally by the hulls		
Mu0,1,2,3,4	3.16.2			he forestay base, and the
	b)	•	, 2	t. However, a catamaran with a
	2.47			e regulations for a trimaran
M-0 1 2 2	3.17	Toe Rail or Foot -	-	
Mo0,1,2,3	3.17.1			ght 25 mm (1"), located as
		•	to the stanchion bases, a	
Mo() 1 2 2	3.17.2	abreast the mast	of botwoon 25 50 mm (1	-2") high is permitted in liquest
Mo0,1,2,3	5.17.2		with Primary Launch befor	-2") high is permitted in lieu of
	3.18	Toilet	with Frinaly Launtin Dero	IC 1707.
MoMu0,1,2	3.18.1	Permanently installe	ed toilet	
MoMu3,4	3.18.2		ed toilet or fitted bucket	
	0.10.2	-	11 of 22	

	3.19	Bunks
MoMu0	3.19.1	Permanently installed bunk for each crewmember
MoMu1,2,3,4	3.19.2	Permanently installed bunks
	3.20	Cooking Facilities
MoMu0,1,2,3		Permanently installed cooking stove, capable of being operated safely at
		sea, with fuel shutoff control
	3.21	Drinking Water Tanks & Drinking Water
	3.21.1	Drinking Water Tanks
MoMu0	a)	Permanently installed delivery pump and water tanks dividing the water
	α)	supply into at least three compartments
MoMu1	a)	Permanently installed delivery pump and water tanks dividing the water
nonui	a)	supply into at least two compartments
MaMu2 2	->>	
MoMu2,3	a) 3.21.2	Permanently installed delivery pump and water tank(s)
M - M - O	-	Drinking Water
MoMu0	a)	Equipment (which may include watermakers and tanks containing water)
		permanently installed to provide at least 3 I (0.8 US Gal) of drinking water
		per person per day for the likely duration of the voyage
	3.21.3	Emergency Drinking Water
MoMu1,2,3	a)	At least 9 I (2.4 US Gal) of drinking water for emergency use in a dedicated
		and sealed container or container(s)
MoMu0	b)	in the absence of a power driven watermaker, at least 1 l (0.26 US Gal) per
		person per day in at least two separate containers shall be provided for the
		expected duration of the voyage
MoMu0	c)	when a power-driven watermaker is on board, at least 500 ml (0.13 US Gal)
	,	per person per day in at least two separate containers shall be provided for
		the expected duration of the voyage
MoMu0	d)	facilities shall be provided to collect rainwater for drinking purposes
	4)	including when dismasted
	3.22	Hand Holds
**	5.22	Adequate hand holds fitted below deck
	3.23	Bilge Pumps and Buckets
**		• •
	3.23.1 a)	two strong buckets, each with a lanyard and of at least 9 l (2.4 US Gal)
M-0 1 2	L)	capacity
Mo0,1,2	b)	two permanently installed manual bilge pumps, one operable from above,
		the other from below deck
Mo3Mu0,1,2	b)	one permanently installed manual bilge pump
Mo4	b)	one manual bilge pump
Mu0,1,2,3,4	c)	provision to pump out all watertight compartments (except those filled with
		impermeable buoyancy).
**	3.23.2	All required permanently installed bilge pumps shall be operable with all
		cockpit seats, hatches and companionways shut and with permanently
		installed discharge pipe(s) of sufficient capacity
**	3.23.3	Bilge pumps shall not be connected to cockpit drains and shall not discharge
		into a Closed Cockpit
**	3.23.4	Bilge pumps shall be readily accessible for maintenance and for clearing out
		debris
**	3.23.5	All removable bilge pump handles retained by a lanyard
	J.2J.J	
MaMu0 1 2 2		
	3.24	Compass
MoMu0,1,2,3 **	3.24 a)	Compass Marine magnetic compass capable of being used as a steering compass:
	3.24	Compass Marine magnetic compass capable of being used as a steering compass: Permanently installed marine magnetic steering compass, independent of
**	3.24 a) b)	Compass Marine magnetic compass capable of being used as a steering compass: Permanently installed marine magnetic steering compass, independent of any power supply, correctly adjusted with deviation card
	3.24 a) b) c)	Compass Marine magnetic compass capable of being used as a steering compass: Permanently installed marine magnetic steering compass, independent of any power supply, correctly adjusted with deviation card a second compass which may be hand-held and/or electronic
**	3.24 a) b) c) 3.25	Compass Marine magnetic compass capable of being used as a steering compass: Permanently installed marine magnetic steering compass, independent of any power supply, correctly adjusted with deviation card a second compass which may be hand-held and/or electronic Halyards.
** MoMu0,1,2,3 **	3.24 a) b) c) 3.25 a)	Compass Marine magnetic compass capable of being used as a steering compass: Permanently installed marine magnetic steering compass, independent of any power supply, correctly adjusted with deviation card a second compass which may be hand-held and/or electronic Halyards. A minimum of two halyards, each capable of hoisting a sail, on each mast
** MoMu0,1,2,3	3.24 a) b) c) 3.25	Compass Marine magnetic compass capable of being used as a steering compass: Permanently installed marine magnetic steering compass, independent of any power supply, correctly adjusted with deviation card a second compass which may be hand-held and/or electronic Halyards. A minimum of two halyards, each capable of hoisting a sail, on each mast No halyard shall be locked, lashed or otherwise secured to the mast in a way
** MoMu0,1,2,3 **	3.24 a) b) c) 3.25 a)	Compass Marine magnetic compass capable of being used as a steering compass: Permanently installed marine magnetic steering compass, independent of any power supply, correctly adjusted with deviation card a second compass which may be hand-held and/or electronic Halyards. A minimum of two halyards, each capable of hoisting a sail, on each mast

	3.26	Bow Fairlead
Mo0		Bow fairlead, closed or closable and a cleat or securing arrangement,
		suitable for towing, permanently installed
	3.27	Navigation Lights
	3.27.1	that conform to the International Regulations for Preventing Collisions at
		Sea (Part C and Technical Annex I) and shall be exhibited as required by
**	3.27.2	those regulations. mounted above sheerline and so that they will not be masked by sails or the
	5.27.2	heeling of the boat
MoMu0,1,2,3	3.27.3	reserve lights having the same specifications as above, and that can be
, , ,		powered independently
**	3.27.4	spare bulbs (not required for LED)
	3.28	Engines, Generators, Fuel
	3.28.1	Propulsion Engines
**	a)	engines and associated systems installed in accordance with their
		manufacturers' guidelines and suitable for the size and intended use of the boat
MoMu0,1,2,3	b)	an engine which provides a minimum speed in knots of (1.8 x \sqrt{LWL} in
1101100,1,2,5	0)	metres) or (\sqrt{LWL} in feet)
Mo0,1,2Mu0	c)	inboard engine
Mu1,2,3	c)	inboard engine, however if less than 12.0 m (39'-4") LH either an inboard
		engine, or an outboard engine together with permanently installed power
		supply systems
Mo3	c)	either an inboard or outboard engine, with associated power supply
**	-11	systems, all securely fastened
**	d)	an inboard combustion engine shall have a permanently installed exhaust,
		cooling system, fuel supply, fuel tank(s) and shall have adequate heavy weather protection
**	e)	an inboard electrical engine, when fitted, shall be provided with a
	0)	permanently installed power supply, adequate heavy weather protection and
		have an engine control system.
	3.28.2	Generator
**		If an optional generator separate from the propulsion engine is carried, it
	3.28.3	shall be installed in accordance with the manufacturer's guidelines
MoMu0,1,2,3	a)	Liquid Fuel Systems All fuel tanks for storage of liquid fuels shall be rigid (but may have
1101100,1,2,5	u)	permanently installed flexible linings) and shall have a shutoff valve
MoMu0,1,2,3	b)	At the start a boat with a combustion engine shall carry sufficient fuel to
/ / / -	- /	meet charging requirements for the duration of the race and to motor at the
		above minimum speed for at least 5 hours
	3.28.4	Battery Systems
MoMu0,1,2,3	a)	a dedicated engine/generator starting battery when an electric starter is the
**	b)	only method for starting the engine and/or separate generator
	b)	batteries installed after 2011 shall be of the sealed type from which liquid electrolyte cannot escape
**	c)	At the start a boat with an electric engine shall carry sufficient capacity to
	0)	meet electrical requirements for the duration of the race and to motor at the
		above minimum speed for at least 5 hours
	3.29	Communications Equipment, GPS, Radar, AIS
MoMu0,1,2,3	3.29.1	a marine radio transceiver with an emergency antenna when the regular
M-M-0 1 2 2	2 22 2	antenna depends upon the mast
MoMu0,1,2,3	3.29.2	if the marine radio transceiver is a VHF:
MoMu0,1,2,3 MoMu0,1,2	a) b)	a minimum rated output power of 25 W a masthead antenna not less than 38 cm (15") in length and co-axial feeder
Homa0,1,2	5)	cable with not more than 40% power loss
MoMu3	b)	a masthead antenna and co-axial feeder cable with not more than 40%
	·	power loss

MoMu1,2,3	c)	be DSC capable if installed after 2015
MoMu1,2,3	d)	DSC capable VHF transceivers shall be programmed with an assigned MMSI
		(unique to the boat), be connected to a GPS receiver and be capable of making distress alert calls as well as sending and receiving a DSC position
		report with another DSC equipped station
MoMu0	e)	a marine VHF DSC radio covering all international and US marine channels
MoMu0	3.29.3 a)	and meeting ITU class D
MOMUU	5.29.5 d)	at least two hand-held satellite telephones, watertight or with waterproof covers and internal batteries. When not in use each to be stowed in a grab
		bag (see OSR 4.21)
MoMu1	3.29.3	One hand-held satellite telephone, watertight or with waterproof cover and
MoMu0	b) 3.29.4	internal battery. at least two hand-held marine VHF transceivers each with min 5 W output
MOMUO	5.29.4	power, watertight or with waterproof covers. When not in use to be stowed
		in a grab bag (see OSR 4.21)
MoMu1,2,3,4	3.29.5	a hand-held marine VHF transceiver, watertight or with a waterproof cover.
		When not in use to be stowed in a grab bag or emergency container (see OSR 4.21)
**	3.29.6	a second radio receiver, which may be the handheld VHF in 3.29.5 above,
		capable of receiving weather bulletins
MoMu0	3.29.7	a direction-finding radio receiver operating on 121.5 MHz to take a bearing
		on a PLB or EPIRB, or an alternative device for crew overboard location when each crew member has an appropriate personal unit (see OSR
		4.22.1);
MoMu3	3.29.8	a GPS
MoMu0	3.29.9	a satellite device able to send and receive data and a tracking device shall
		be permanently installed and permanently powered up for the duration of the race and for which the race committee shall have polling authority.
MoMu0	3.29.10	an MF/HF marine SSB transceiver (GMDSS/DSC) with at least 125 W
		transmitter power and frequency range from at least 1.6 to 29.9 MHz with
MoMu0	3.29.11	permanently installed antenna and earth.
MoMu0 MoMu0	a)	an active radar set permanently installed either: a pulse (magnetron) unit with not less than 4 kW PEP and an antenna unit
	-,	with a maximum dimension not less than 533 mm; or
MoMu0	b)	a frequency modulated continuous wave (FMCW) Broadband Radar™ unit.
		The radar antenna unit shall remain essentially horizontal when the boat is heeled and at least 7 m (23') above the water. Installations in place before
		January 2006 shall comply as closely as possible with OSR 3.29.11 a).
Mu0	3.29.12	a class A AIS Transponder which either:
Mo0,1,2,3Mu1,2,3	3.29.13	an AIS Transponder which either:
MoMu0,1,2,3 MoMu0,1,2,3	a) b)	shares the masthead VHF antenna via a low loss AIS antenna splitter; or has a dedicated AIS antenna not less than 38 cm (15") in length mounted
1101100/1/2/0	5)	with its base not less than 3 m (10') above the Waterline and co-axial feeder
		cable with not more than 40% power loss
	SECTION	4 - PORTABLE EQUIPMENT
		A boat shall have:
**	4.01	Sail Letters & Numbers
MoMu0,1,2,3	4.01.1 4.01.2	Identification on sails which complies with RRS 77 and RRS Appendix G An alternative means of displaying identification as required under RRS
1101100/1/2/0		Appendix G for a mainsail, to be displayed when none of the numbered sails
		are set
MoMu0	4.02 4.02.1	Search and Rescue Visibility A 4 m ² (43 ft ²) area of highly-visible pink, orange or yellow on the
Homuo	7.02.1	coachroof and/or deck
Mo1Mu1,2	4.02.1	A 1 m ² (11 ft ²) solid area of highly-visible pink, orange or yellow capable of
		being displayed on the coachroof and/or deck.

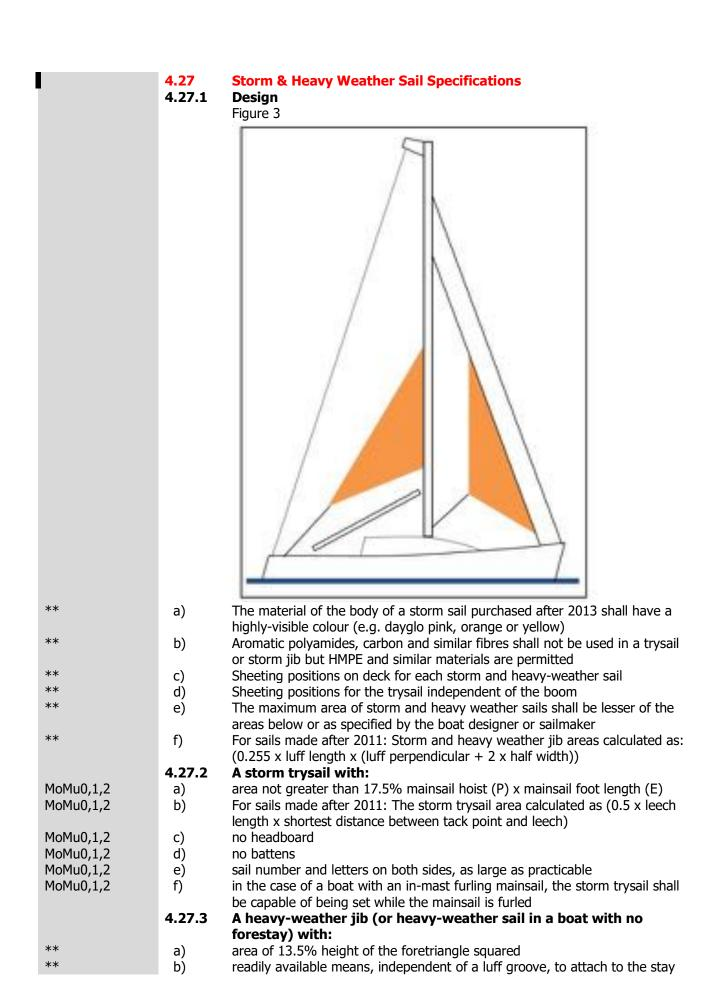
Mu0,1,2,3,4	4.02.2	A 1 m ² (11 ft ²) area of highly-visible pink, orange or yellow showing when the boat is inverted
	4.03	Soft Wood Plugs
**	4.04	A tapered soft wood plug stowed adjacent to every through-hull opening Jackstays and Clipping Points
MoMu0,1,2,3	4.04 4.04.1	Permanently Installed fittings for jackstay ends and clipping points
MoMu0,1,2,3	4.04.2	Jackstays which shall:
MoMu0,1,2,3	a)	be independent on each side of the deck
MoMu0,1,2,3	b)	enable a crewmember to move readily between the working areas on deck
MoMu0,1,2,3	c)	and the cockpit(s) with the minimum of clipping and unclipping operations have a breaking strength of 2040 kg (4500#) and be uncoated and non- sleeved stainless steel 1 x 19 wire of minimum diameter 5 mm ($3/16''$), webbing or HMPE rope
MoMu0,1,2,3	4.04.3	Clipping points which shall:
MoMu0,1,2,3	a)	be adjacent to stations such as the helm, sheet winches and masts, where crewmembers work
MoMu0,1,2,3	b)	enable a crewmember to clip on before coming on deck and unclip after going below
MoMu0,1,2,3	c)	enable two-thirds of the crew to be simultaneously clipped on without depending on jackstays
Mu0,1,2,3	d)	on a trimaran with a rudder on the outrigger, permit a crewmember to
		repair the steering mechanism whilst attached to a clipping point
**	4.05 4.05.1	Fire Fighting Equipment A fire blanket adjacent to every cooking device
MoMu0	4.05.2	3 fire extinguishers, each with 2 kg of dry powder or equivalent, in different
		parts of the boat, one system of which is to deal with fire in a machinery space
MoMu1,2,3	4.05.2	2 fire extinguishers, each with 2 kg of dry powder or equivalent, in different
		parts of the boat
MoMu4	4.05.2	2 fire extinguishers in different parts of the boat
MoMu0	4.06 4.06.1	Anchors Anchors, chain and rope which comply with relevant class rules or the rules
MoMu1,2,3	4.06.2	of a recognised Classification Society (e.g. Lloyd's, DNV, etc.) 2 un-modified anchors that meet the anchor manufacturer's
Μοματίζ	T.00.2	recommendation based on the boat's dimensions with suitable combination of chain and rope, ready for immediate assembly, and ready for deployment within 5 minutes except that for a boat less than 8.5 m (28') LH there shall be 1 anchor meeting the same criteria.
MoMu4	4.06.2	1 un-modified anchor that meets the anchor manufacturer's
		recommendation based on the boat's dimensions with suitable combination
		of chain and rope, ready for immediate assembly, and ready for deployment within 5 minutes.
	4.07	Flashlights and Searchlights
**		Watertight lights with spare batteries and bulbs as follows:
MoMu0,1,2,3	a)	a searchlight, suitable for searching for a person overboard at night and for collision avoidance
MoMu0,1,2,3	b)	a flashlight in addition to 4.07 a)
Mu3,4	c)	the watertight flashlight in OSR 4.07 b) shall be stowed in the grab bag or
MoMu0	d)	emergency container a high-intensity heavy duty searchlight powered by the boat's batteries,
	~)	instantly available for use on deck and in the cockpit
	4.08	First Aid Manual and First Aid Kit
**		A First Aid Manual and First Aid Kit. The contents and storage of the First Aid Kit shall reflect the likely conditions and duration of the passage, and the
	4 00	number of crew
**	4.09	Foghorn A foghorn

	4.10	Radar Reflector
**	4.10.1	A passive radar reflector with:
**	a)	octahedral circular plates of minimum diameter 30 cm (12"), or
**	b)	octahedral rectangular plates of minimum diagonal dimension 40 cm (16"),
	-)	or
**	c)	a non-octahedral reflector with a documented Root Mean Square minimum Radar Cross Section (RCS) area of 2 m ² (22 ft ²) from 0-360° of azimuth and $\pm 20^{\circ}$ of heel
MoMu0	4.10.2	A Radar Target Enhancer (RTE) which complies with ISO 8729-2:2009 or equivalent
	4.11	Navigation Equipment
MoMu0,1,2,3	4.11.1	Navigational charts (not solely electronic), light list and chart plotting equipment
MoMu4	4.11.2	Navigational charts, light list and chart plotting equipment. If electronic-only, an independent alternative shall be on board.
	4.12	Safety Equipment Location Chart
**		A safety equipment location diagram in durable waterproof material, clearly displayed in the main accommodation, marked with the location of principal items of safety equipment
	4.13	Depth, Speed and Distance Instruments
MoMu0,1,2,3	4.13.1	A knotmeter or distance measuring instrument (log)
MoMu,1,2,3,4	4.13.2	A depth sounder
MoMu0	4.13.2	Two independent depth sounders
	4.14	Spare Number
	4.15	Emergency Steering
MoMu0,1,2,3	4.15.1	An emergency tiller capable of being fitted to the rudder stock except when
MoMu0,1,2,3	a)	the principal method of steering is by means of an unbreakable metal tiller
MoMu0,1,2,3	b)	there are two methods (e.g. tillers, wheels) of controlling a rudder, neither of which shares components with the other except for the rudder stock.
MoMu0,1,2,3	4.15.2 4.16	A proven method of emergency steering with the rudder disabled Tools and Spare Parts
**	4.16.1	Tools and spare parts, suitable for the duration and nature of the passage
**	4.16.2	An effective means to quickly disconnect or sever the standing rigging from the boat
	4.17	Boat's name
**		The boat's name on miscellaneous buoyant equipment, such as lifejackets, cushions, lifebuoys, recovery slings, grab bags etc.
	4.18	Retro-reflective material
**		Marine grade retro-reflective material on lifebuoys, recovery slings, liferafts and lifejackets
	4.19	EPIRBs
MoMu0	4.19.1	Two water and manually activated 406 MHz EPIRBs
MoMu1,2	4.19.1	A water and manually activated 406 MHz EPIRB
MoMu0,1,2	4.19.2	A 406 MHz EPIRB registered after 2015 shall include an internal GPS
MoMu0,1,2	4.19.3	All EPIRBs registered with the appropriate authority associated with the country code in the hexadecimal identification (15 Hex ID) of the beacon. A beacon can be registered online with the Cospas-Sarsat IBRD if the country does not provide a registration facility and the country has allowed direct registration in the IBRD
	4.20	Liferafts
	4.20.1	Liferaft Construction
MoMu1,2	a)	One or more inflatable liferafts with a total capacity to accommodate at least the total number of people on board which complies with:
MoMu1,2	i	SOLAS LSA Code 1997 Chapter IV or later version; or
MoMu1,2	ii	ISO 9650-1:2005, Type 1, Group A - Small Craft - Inflatable; or
MoMu1,2	iii	ISAF liferafts manufactured before 2016 until replacement is due at end of service life; or

MoMu1,2	iv	ORC liferafts manufactured before 2003 service life	3 until re	eplaceme	ent is due	at end of		
MoMu0	b)							
MoMu0	c) 4.20.2	Liferafts shall comply with SOLAS LSA of Minimum Liferaft Equipment	ode 199	97 Chapt	er IV or la	ater version		
MoMu0,1,2	a)	A SOLAS liferaft shall contain as a mini	mum a S	SOLAS A	pack;			
MoMu1	b)	An ISO 9650 liferaft shall contain as a minimum Pack 1 (greater than 24						
MoMu2	c)	hour pack); An ISO 9650 liferaft shall contain as a r pack);	ninimum	n Pack 2	(less thar	n 24 hour		
MoMu1,2	d)	The minimum contents of the ISO lifera Not all items are necessarily packed wit permitted to be carried within an accon shall be in a readily accessible location:	thin the npanying	liferaft.	Some iten	ns are		
	Equipm	ent	Pack	Pack	In	In		
				2	liferaft	liferaft		
			> 24h	< 24h		or in grab bag		
	Portable	e buoyant baler easily operable by hand	1	1	X			
	Sponge		2	2	Х			
		buoyant paddles with handles (not ied into raft adjacent to an entrance	1	1	X			
	sunscre being ef	d Kit including at least 2 tubes of en. All dressings must be capable of ffectively used in wet conditions. The kit shall be clearly marked and shall be able.	1	0		X		
	Whistle		1	1	Х			
		roof torch with 6 h duration and e battery and bulb or complementary	2	1	X			
	Signallir	ng mirror	1	1	Х			
	Anti-sea	asickness pills, per person	6	6		Х		
		ness bag with simple effective closure per person	1	1		X		
		nd flares in accordance with SOLAS LSA napter III, 3.2	6	3	3 min	X		
		achute flares in accordance with SOLAS de Chapter III, 3.1	2	2	1 min	X		
		l protective aids in accordance with LSA Code Chapter III, 2.5	2	0		X		
	in any c Repair s	butfit to enable survivors to repair leaks or all of the inflatable compartments. systems must work when wet and be of being applied during violent motion.	1	1	X			
	robust a connect main ap	p or bellows which shall be simple, and complete, with all necessary cions (loose parts shall be captive to the oparatus) ready for instant use to enable e pumped into any or all of the	1	1	X			

		shall be designed and built specifically operation by hand				
	Drinking each no	1.5 L	0	X 0.5	Xa	
		Food per person				X
			000 kJ			
		ng water in the grab bag (if any) may aced with a desalinator device				
	4.20.3	Liferaft Packing and Stowage				
4oMu0,1,2	a)	Each liferaft shall be packed either in:				
MoMu0,1,2	i	a rigid container securely stowed on the an open space; or:	e workin	g deck	, in the co	ckpit or in
4oMu0,1,2	ii	a rigid container or valise securely stow	ed in a d	dedicat	ed weathe	er tiaht
		locker containing liferaft and abandon s accessible and opens onto the cockpit c	hip equi	pment	only which	h is readily
4oMu1,2	b)	In a boat with primary launch before Ju				
101 101/2	5)	a valise not exceeding 40 kg securely st				
		companionway				
4oMu0,1,2	c)	On a multihull or on a monohull with m	oveable	ballast	the liferaf	t shall be
, ,	ŕ	readily deployable whether or not the b				-
4oMu0,1,2	d)	The end of each liferaft painter should	be secur	ely fas	tened to tl	ne boat
4oMu0,1,2	 e) Each raft shall be capable of being got to the lifelines or launch seconds 				or launche	d within 1
	4.20.4	Spare Number				
	4.20.5	Liferaft Servicing				
4oMu0,1,2	a)	A liferaft shall be serviced at a manufac	turer au	thorize	d service s	station at
		the following maximum intervals:				
4oMu0,1,2	i	SOLAS liferafts annually				
4oMu0,1,2	ii	ISO 9650 canister packed liferafts every				
4oMu0,1,2	iii	ISO 9650 valise packed liferafts every 3 years except that hired liferafts shall be serviced annually				
4oMu0,1,2	iv	ISAF liferafts annually				
4oMu0,1,2	v	ORC liferafts annually				
4oMu0,1,2	b)	Servicing certificates (original or a copy) on boa	rd		
	4.21	Grab Bags				
4o3Mu3,4		Either a watertight compartment or a g				
		or not the boat is inverted, with the foll				
4o3Mu3,4	a)	a watertight hand-held marine VHF trar			bare batter	ies
4o3Mu3,4	b)	a watertight flashlight with spare batter	ies and	bulb		
4o3Mu3,4	c)	3 red hand flares				
4o3Mu3,4	d)	a watertight strobe light with spare bat	teries			
4o3Mu3,4 ∗*	e) f)	a knife If a grab bag is provided it shall have ir	horont f	Intatio	n at loact	$0.1 m^{2}/1$
	f)	ft ²) area of fluorescent orange colour o			•	•
		the name of the boat, and shall have a				
	4.22	Crew Overboard Identification and			Ч	
	4.22.1	Locator Beacons	ACCOV	. 7		
4oMu0	a)	A PLB (Personal Locator Beacon) equip	oed with	406M	hz and 121	.5Mhz for
	<i>ч</i>)	each crew member			121	
4oMu0,1,2	b)	An AIS personal crew overboard beacor	n for eac	h crew	member	
4oMu0	c)	A personal unit in addition to the PLB in				ation devid
	-7	carried by the boat in accordance with				
		carried by the boat in accordance with		J.U/ IC	yun conco	
4oMu0,1,2	d)	Where possible every PLB shall be regis				te authorit

		ID) of t	the beacon. A beacon can be re	gistered online with the Cospas-	
			Sarsat IBRD if the country does not provide a registration facility and the		
		country	has allowed direct registration		
	4.22.2		ew Overboard Position		
MoMu0	a)		A GPS capable of recording a crew overboard position, within 10 seconds, and monitoring that position, and		
MoMu0	b)			nediately accessible to a helmsman	
				e accommodation and simultaneously	
			n appropriate signal to the GPS		
MoMu1,2	c)		capable of recording a crew ove onitoring that position	rboard position, within 10 seconds,	
MoMu3,4	4.22.3		2 .	histle and a drogue within reach of	
·			msman and ready for immediate		
MoMu0,1,2	4.22.3		loy with a self-igniting light, a w		
MoMu0,1,2	4.22.4			ch of the helmsman and ready for	
M. M. O. 1.2			iate use, a second lifebuoy equip		
MoMu0,1,2	a)		le, a drogue, a self-igniting light		
MoMu0,1,2	b)		and flag. The pole shall be eithe e of being fully automatically ext		
MoMu0	c)		febuoy shall be equipped with a		
MoMu0,1,2	4.22.5			ely on permanent buoyancy (e.g.	
11011007272		foam)		ery on permanent budyancy (erg.	
**	4.22.6		flatable lifebuoy and any autom	atic device shall be tested and	
			d at intervals in accordance with		
**	4.22.7			") diameter, 15 - 25 m (50 - 75')	
			eadily accessible to cockpit		
MoMu0,1,2,3	4.22.8		very sling which includes a:		
MoMu0,1,2,3	a)			shorter of 4 times LH or 36m (120')	
MoMu0,1,2,3	b)		ncy section (horseshoe) with no Im strength capable to hoist a cr		
MoMu0,1,2,3	c) 4.23		echnic and Light Signals		
**	7125		chnic signals shall be provided co	onforming to SOLAS LSA Code	
				than the stamped expiry date (if	
			if no expiry date stamped, not		
	Race Ca	ategory	Red Hand Flares LSA III 3.2	Orange Smoke Flares LSA III 3.3	
	MoMu0	,1,2,3	4	2	
	MoMu4			2	
	4.24	Snare I	Number		
	4.25		it Knife		
**		•		curely restrained shall be provided	
		readily	accessible from the deck or a co	ockpit.	
	4.26		& Heavy Weather Sail Inver	-	
**			owing storm & heavy weather s		
MoMu0	4.26.1		n trysail (or rotating wing mast in		
MoMu1,2	4.26.1			g to reduce the luff by at least 50%	
MoMu3	4.26.1		ating wing mast if suitable)	g to reduce the luff by at least 40%	
MOMUS	4.20.1		ating wing mast if suitable)	g to reduce the full by at least 40%	
MoMu4	4.26.1			ff by 12.5% or a heavy-weather jib	
				avy-weather sail in a boat with no	
		foresta		,	
MoMu0,1,2,3	4.26.2		weather jib		
MoMu0,1,2	4.26.3	storm j	ib		



	4.27.4	A storm jib with:
MoMu0,1,2	a)	area of 5% (height of the foretriangle) squared
MoMu0,1,2	b)	maximum luff length 65% of height of foretriangle
MoMu0,1,2	c)	permanently attached means, independent of a luff groove, to attach to the
		stay
	4.28	Drogue, Sea Anchor
MoMu0		A drogue for deployment over the stern, or a sea anchor or parachute
		anchor for deployment at the bow, complete with all necessary gear (see
		Appendix K)
	4.29	Deck Bags
Mo0	4.29.1	If permitted by the Notice of Race, Sailing Instructions or Class Rules, bags
1100	7.23.1	for storing sails on deck shall be:
Mo0	-)	so constructed to ensure rapid draining of water
	a)	
Mo0	b)	securely fastened in such a way that the integrity of deck fittings e.g.
	4.20	stanchions and lifelines, is not compromised
M.012	4.30	Emergency Pumps
Mo0,1,2	4.30.1	either fixed or portable pump to remove ingress water from any
		compartment.
Mo0,1,2	a)	This pump shall:
Mo0,1,2	b)	have a minimum rated capacity of 200 l/min
Mo0,1,2	c)	be operated by battery, main engine powered or a separate engine
Mo0,1,2	d)	if portable electric-powered, power cables to be terminated with alligator
		clips
Mo0,1,2	e)	have sufficient hose to discharge directly overboard or into the cockpit.
Mo0,1,2	f)	A combination of permanently installed and portable pumps may be
	-	combined to meet the above requirement.
	SECTION	5 - PERSONAL EQUIPMENT
		Each crew member shall have:
	5.01	Lifejacket
**	5.01.1	A lifejacket which shall:
**	a) i	if manufactured before 2012 comply with ISO 12402 - 3 (Level 150) or
	-	equivalent, including EN 396 or UL 1180 and:
**	•	if inflatable have a gas inflation system
**	•	have crotch/thigh straps (ride up prevention system (RUPS))
MoMu0,1,2	•	have an integral safety harness in compliance with OSR 5.02
**	ii	if manufactured after 2011 comply with ISO 12402-3 (Level 150) and be
		fitted with a whistle, lifting loop, reflective material automatic/manual gas
		inflation system
**	•	crotch/thigh straps (ride up prevention system (RUPS))
MoMu0,1,2	•	an integral safety harness in compliance with OSR 5.02
MoMu0,1,2,3	b)	have an emergency position indicating light in accordance with either ISO
101100,1,2,5	5)	12402-8 or SOLAS LSA code 2.2.3
**	c)	be clearly marked with the boat's or wearer's name
MoMu0,1,2,3	d)	have a sprayhood in accordance with ISO 12402-8
MoMu0		have a PLB unit (as with other types of EPIRB, should be properly registered
MOMUO	e)	with the appropriate authority)
**	Ð	
	f)	if inflatable, regularly checked for air retention
MoMu0,1,2,3	5.01.2	A boat shall carry at least one gas inflatable lifejacket spare cylinder and, if
M-M-0 1 2	F 01 2	appropriate, spare activation head for each type of lifejacket on board.
MoMu0,1,2	5.01.3	A boat shall carry at least one spare lifejacket as required in OSR 5.01.1, (a
		spare PLB described in 5.01.1(e) is not required)
		The person in charge chall personally check each lifeiacket at least ence
**	5.01.4	The person in charge shall personally check each lifejacket at least once
**		annually.
	5.02	annually. Safety Harness and Tethers
** MoMu0,1,2,3 MoMu0,1,2,3		annually.

MoMu0,1,2,3	a)	comply with ISO 12401 or equivalent
MoMu0,1,2,3	b)	not exceed 2 m (6'-6") including the length of the hooks
MoMu0,1,2,3	c)	have self-closing hooks
MoMu0,1,2,3	d)	have overload indicator flag embedded in the stitching
MoMu0,1,2,3	e)	be manufactured after 2000
MoMu0,1,2,3	5.02.3	All of the crew shall have either:
MoMu0,1,2,3	a)	a tether not exceeding 1m (3'3") including the length of the hooks, or
MoMu0,1,2,3	b)	an intermediate self-closing hook on a 2 m (6'-6") tether
MoMu0	5.02.4	a boat shall carry spare harnesses and tethers as required in OSR 5.02
		above sufficient for at least 10% of the crewmembers (minimum one unit)
MoMu0,1,2,3	5.02.5	A tether which has been overloaded shall be replaced
	5.03	Personal Location Lights
MoMu0		Two packs of miniflares or two personal location lights (either SOLAS or
		strobe): one to be attached to, or carried on, the person when on deck at
		night
	5.04	Foul Weather Suits
MoMu0		A foul weather suit with hood
	5.05	Knife
MoMu0		A knife, to be worn on the person at all times
	5.06	Flashlight
MoMu0		A buoyant watertight flashlight
	5.07	Survival Equipment
MoMu0		an immersion suit (attention is drawn to EN ISO 15027-1 constant wear
		suits, and EN ISO 15027-2 abandonment suits and the LSA Code Chapter II,
		2,3);
	5.08	Diving Equipment
MoMu0		The boat shall have at least two diving suits each to cover the entire body
		and including gloves, fins and portable air supplies
		6 - TRAINING
MoMu0	SECTION 6.01.1	Every member of a crew including the Person in Charge shall have
MoMu0		Every member of a crew including the Person in Charge shall have undertaken training within the five years before the start of the race in OSR
	6.01.1	Every member of a crew including the Person in Charge shall have undertaken training within the five years before the start of the race in OSR 6.02 Training Topics
MoMu0 MoMu1,2		Every member of a crew including the Person in Charge shall have undertaken training within the five years before the start of the race in OSR 6.02 Training Topics At least 30% but not fewer than two members of a crew, including the
	6.01.1	Every member of a crew including the Person in Charge shall have undertaken training within the five years before the start of the race in OSR 6.02 Training Topics At least 30% but not fewer than two members of a crew, including the Person in Charge shall have undertaken training within the five years before
MoMu1,2	6.01.1 6.01.2	Every member of a crew including the Person in Charge shall have undertaken training within the five years before the start of the race in OSR 6.02 Training Topics At least 30% but not fewer than two members of a crew, including the Person in Charge shall have undertaken training within the five years before the start of the race in OSR 6.02 Training Topics
	6.01.1	Every member of a crew including the Person in Charge shall have undertaken training within the five years before the start of the race in OSR 6.02 Training Topics At least 30% but not fewer than two members of a crew, including the Person in Charge shall have undertaken training within the five years before the start of the race in OSR 6.02 Training Topics When there are only two crewmembers, at least one shall have undertaken
MoMu1,2	6.01.1 6.01.2	Every member of a crew including the Person in Charge shall have undertaken training within the five years before the start of the race in OSR 6.02 Training Topics At least 30% but not fewer than two members of a crew, including the Person in Charge shall have undertaken training within the five years before the start of the race in OSR 6.02 Training Topics When there are only two crewmembers, at least one shall have undertaken training within the five years before the start of the race in OSR 6.02
MoMu1,2 MoMu3	6.01.1 6.01.2 6.01.3	Every member of a crew including the Person in Charge shall have undertaken training within the five years before the start of the race in OSR 6.02 Training Topics At least 30% but not fewer than two members of a crew, including the Person in Charge shall have undertaken training within the five years before the start of the race in OSR 6.02 Training Topics When there are only two crewmembers, at least one shall have undertaken training within the five years before the start of the race in OSR 6.02 Training Topics
MoMu1,2	6.01.1 6.01.2	Every member of a crew including the Person in Charge shall have undertaken training within the five years before the start of the race in OSR 6.02 Training Topics At least 30% but not fewer than two members of a crew, including the Person in Charge shall have undertaken training within the five years before the start of the race in OSR 6.02 Training Topics When there are only two crewmembers, at least one shall have undertaken training within the five years before the start of the race in OSR 6.02 Training Topics Except as otherwise provided in the Notice of Race, an in-date certificate
MoMu1,2 MoMu3	6.01.1 6.01.2 6.01.3	Every member of a crew including the Person in Charge shall have undertaken training within the five years before the start of the race in OSR 6.02 Training Topics At least 30% but not fewer than two members of a crew, including the Person in Charge shall have undertaken training within the five years before the start of the race in OSR 6.02 Training Topics When there are only two crewmembers, at least one shall have undertaken training within the five years before the start of the race in OSR 6.02 Training Topics Except as otherwise provided in the Notice of Race, an in-date certificate gained at a World Sailing approved Offshore Personal Survival Training
MoMu1,2 MoMu3	6.01.1 6.01.2 6.01.3	Every member of a crew including the Person in Charge shall have undertaken training within the five years before the start of the race in OSR 6.02 Training Topics At least 30% but not fewer than two members of a crew, including the Person in Charge shall have undertaken training within the five years before the start of the race in OSR 6.02 Training Topics When there are only two crewmembers, at least one shall have undertaken training within the five years before the start of the race in OSR 6.02 Training Topics Except as otherwise provided in the Notice of Race, an in-date certificate gained at a World Sailing approved Offshore Personal Survival Training course shall be accepted by a race organizing authority as evidence of
MoMu1,2 MoMu3	6.01.1 6.01.2 6.01.3	Every member of a crew including the Person in Charge shall have undertaken training within the five years before the start of the race in OSR 6.02 Training Topics At least 30% but not fewer than two members of a crew, including the Person in Charge shall have undertaken training within the five years before the start of the race in OSR 6.02 Training Topics When there are only two crewmembers, at least one shall have undertaken training within the five years before the start of the race in OSR 6.02 Training Topics Except as otherwise provided in the Notice of Race, an in-date certificate gained at a World Sailing approved Offshore Personal Survival Training course shall be accepted by a race organizing authority as evidence of compliance with Special Regulation 6.01. See Appendix G - Model Training
MoMu1,2 MoMu3	6.01.16.01.26.01.36.01.4	Every member of a crew including the Person in Charge shall have undertaken training within the five years before the start of the race in OSR 6.02 Training Topics At least 30% but not fewer than two members of a crew, including the Person in Charge shall have undertaken training within the five years before the start of the race in OSR 6.02 Training Topics When there are only two crewmembers, at least one shall have undertaken training within the five years before the start of the race in OSR 6.02 Training Topics Except as otherwise provided in the Notice of Race, an in-date certificate gained at a World Sailing approved Offshore Personal Survival Training course shall be accepted by a race organizing authority as evidence of compliance with Special Regulation 6.01. See Appendix G - Model Training Course, for further details.
MoMu1,2 MoMu3	 6.01.1 6.01.2 6.01.3 6.01.4 	Every member of a crew including the Person in Charge shall have undertaken training within the five years before the start of the race in OSR 6.02 Training Topics At least 30% but not fewer than two members of a crew, including the Person in Charge shall have undertaken training within the five years before the start of the race in OSR 6.02 Training Topics When there are only two crewmembers, at least one shall have undertaken training within the five years before the start of the race in OSR 6.02 Training Topics Except as otherwise provided in the Notice of Race, an in-date certificate gained at a World Sailing approved Offshore Personal Survival Training course shall be accepted by a race organizing authority as evidence of compliance with Special Regulation 6.01. See Appendix G - Model Training Course, for further details. Training Topics
MoMu1,2 MoMu3	 6.01.1 6.01.2 6.01.3 6.01.4 6.02 6.02.1 	Every member of a crew including the Person in Charge shall have undertaken training within the five years before the start of the race in OSR 6.02 Training Topics At least 30% but not fewer than two members of a crew, including the Person in Charge shall have undertaken training within the five years before the start of the race in OSR 6.02 Training Topics When there are only two crewmembers, at least one shall have undertaken training within the five years before the start of the race in OSR 6.02 Training Topics Except as otherwise provided in the Notice of Race, an in-date certificate gained at a World Sailing approved Offshore Personal Survival Training course shall be accepted by a race organizing authority as evidence of compliance with Special Regulation 6.01. See Appendix G - Model Training Course, for further details. Training Topics Giving Assistance to Other Craft
MoMu1,2 MoMu3	6.01.1 6.01.2 6.01.3 6.01.4 6.02.1 6.02.1 6.02.2	Every member of a crew including the Person in Charge shall have undertaken training within the five years before the start of the race in OSR 6.02 Training Topics At least 30% but not fewer than two members of a crew, including the Person in Charge shall have undertaken training within the five years before the start of the race in OSR 6.02 Training Topics When there are only two crewmembers, at least one shall have undertaken training within the five years before the start of the race in OSR 6.02 Training Topics Except as otherwise provided in the Notice of Race, an in-date certificate gained at a World Sailing approved Offshore Personal Survival Training course shall be accepted by a race organizing authority as evidence of compliance with Special Regulation 6.01. See Appendix G - Model Training Course, for further details. Training Topics Giving Assistance to Other Craft Personal Safety Gear, theory and practice
MoMu1,2 MoMu3	6.01.1 6.01.2 6.01.3 6.01.4 6.02.4 6.02.1 6.02.2 6.02.3	Every member of a crew including the Person in Charge shall have undertaken training within the five years before the start of the race in OSR 6.02 Training Topics At least 30% but not fewer than two members of a crew, including the Person in Charge shall have undertaken training within the five years before the start of the race in OSR 6.02 Training Topics When there are only two crewmembers, at least one shall have undertaken training within the five years before the start of the race in OSR 6.02 Training Topics Except as otherwise provided in the Notice of Race, an in-date certificate gained at a World Sailing approved Offshore Personal Survival Training course shall be accepted by a race organizing authority as evidence of compliance with Special Regulation 6.01. See Appendix G - Model Training Course, for further details. Training Topics Giving Assistance to Other Craft Personal Safety Gear, theory and practice Care and Maintenance of Safety Gear
MoMu1,2 MoMu3	6.01.1 6.01.2 6.01.3 6.01.4 6.02.4	Every member of a crew including the Person in Charge shall have undertaken training within the five years before the start of the race in OSR 6.02 Training Topics At least 30% but not fewer than two members of a crew, including the Person in Charge shall have undertaken training within the five years before the start of the race in OSR 6.02 Training Topics When there are only two crewmembers, at least one shall have undertaken training within the five years before the start of the race in OSR 6.02 Training Topics Except as otherwise provided in the Notice of Race, an in-date certificate gained at a World Sailing approved Offshore Personal Survival Training course shall be accepted by a race organizing authority as evidence of compliance with Special Regulation 6.01. See Appendix G - Model Training Course, for further details. Training Topics Giving Assistance to Other Craft Personal Safety Gear, theory and practice Care and Maintenance of Safety Gear Fire Precautions and Firefighting, theory and practical
MoMu1,2 MoMu3	6.01.1 6.01.2 6.01.3 6.01.4 6.02.4 6.02.1 6.02.2 6.02.3 6.02.4 6.02.5	Every member of a crew including the Person in Charge shall have undertaken training within the five years before the start of the race in OSR 6.02 Training Topics At least 30% but not fewer than two members of a crew, including the Person in Charge shall have undertaken training within the five years before the start of the race in OSR 6.02 Training Topics When there are only two crewmembers, at least one shall have undertaken training within the five years before the start of the race in OSR 6.02 Training Topics Except as otherwise provided in the Notice of Race, an in-date certificate gained at a World Sailing approved Offshore Personal Survival Training course shall be accepted by a race organizing authority as evidence of compliance with Special Regulation 6.01. See Appendix G - Model Training Course, for further details. Training Topics Giving Assistance to Other Craft Personal Safety Gear, theory and practice Care and Maintenance of Safety Gear Fire Precautions and Firefighting, theory and practical Crew Overboard Identification and Recovery
MoMu1,2 MoMu3	6.01.1 6.01.2 6.01.3 6.01.4 6.02.4 6.02.2 6.02.3 6.02.4 6.02.5 6.02.6	Every member of a crew including the Person in Charge shall have undertaken training within the five years before the start of the race in OSR 6.02 Training Topics At least 30% but not fewer than two members of a crew, including the Person in Charge shall have undertaken training within the five years before the start of the race in OSR 6.02 Training Topics When there are only two crewmembers, at least one shall have undertaken training within the five years before the start of the race in OSR 6.02 Training Topics Except as otherwise provided in the Notice of Race, an in-date certificate gained at a World Sailing approved Offshore Personal Survival Training course shall be accepted by a race organizing authority as evidence of compliance with Special Regulation 6.01. See Appendix G - Model Training Course, for further details. Training Topics Giving Assistance to Other Craft Personal Safety Gear, theory and practice Care and Maintenance of Safety Gear Fire Precautions and Firefighting, theory and practical Crew Overboard Identification and Recovery Hypothermia, Cold Shock and Drowning
MoMu1,2 MoMu3	6.01.1 6.01.2 6.01.3 6.01.4 6.02.1 6.02.2 6.02.3 6.02.4 6.02.5 6.02.6 6.02.7	Every member of a crew including the Person in Charge shall have undertaken training within the five years before the start of the race in OSR 6.02 Training Topics At least 30% but not fewer than two members of a crew, including the Person in Charge shall have undertaken training within the five years before the start of the race in OSR 6.02 Training Topics When there are only two crewmembers, at least one shall have undertaken training within the five years before the start of the race in OSR 6.02 Training Topics Except as otherwise provided in the Notice of Race, an in-date certificate gained at a World Sailing approved Offshore Personal Survival Training course shall be accepted by a race organizing authority as evidence of compliance with Special Regulation 6.01. See Appendix G - Model Training Course, for further details. Training Topics Giving Assistance to Other Craft Personal Safety Gear, theory and practice Care and Maintenance of Safety Gear Fire Precautions and Firefighting, theory and practical Crew Overboard Identification and Recovery Hypothermia, Cold Shock and Drowning Crew Health
MoMu1,2 MoMu3	6.01.1 6.01.2 6.01.3 6.01.4 6.02.1 6.02.1 6.02.2 6.02.3 6.02.4 6.02.5 6.02.6 6.02.7 6.02.8	Every member of a crew including the Person in Charge shall have undertaken training within the five years before the start of the race in OSR 6.02 Training Topics At least 30% but not fewer than two members of a crew, including the Person in Charge shall have undertaken training within the five years before the start of the race in OSR 6.02 Training Topics When there are only two crewmembers, at least one shall have undertaken training within the five years before the start of the race in OSR 6.02 Training Topics Except as otherwise provided in the Notice of Race, an in-date certificate gained at a World Sailing approved Offshore Personal Survival Training course shall be accepted by a race organizing authority as evidence of compliance with Special Regulation 6.01. See Appendix G - Model Training Course, for further details. Training Topics Giving Assistance to Other Craft Personal Safety Gear, theory and practice Care and Maintenance of Safety Gear Fire Precautions and Firefighting, theory and practical Crew Overboard Identification and Recovery Hypothermia, Cold Shock and Drowning Crew Health Marine Weather
MoMu1,2 MoMu3	6.01.1 6.01.2 6.01.3 6.01.4 6.01.4 6.02.1 6.02.1 6.02.2 6.02.3 6.02.4 6.02.5 6.02.6 6.02.7 6.02.8 6.02.9	Every member of a crew including the Person in Charge shall have undertaken training within the five years before the start of the race in OSR 6.02 Training Topics At least 30% but not fewer than two members of a crew, including the Person in Charge shall have undertaken training within the five years before the start of the race in OSR 6.02 Training Topics When there are only two crewmembers, at least one shall have undertaken training within the five years before the start of the race in OSR 6.02 Training Topics Except as otherwise provided in the Notice of Race, an in-date certificate gained at a World Sailing approved Offshore Personal Survival Training course shall be accepted by a race organizing authority as evidence of compliance with Special Regulation 6.01. See Appendix G - Model Training Course, for further details. Training Topics Giving Assistance to Other Craft Personal Safety Gear, theory and practice Care and Maintenance of Safety Gear Fire Precautions and Firefighting, theory and practical Crew Overboard Identification and Recovery Hypothermia, Cold Shock and Drowning Crew Health Marine Weather Heavy Weather
MoMu1,2 MoMu3	6.01.1 6.01.2 6.01.3 6.01.4 6.01.4 6.02.1 6.02.2 6.02.3 6.02.4 6.02.5 6.02.4 6.02.5 6.02.6 6.02.7 6.02.8 6.02.9 6.02.10	Every member of a crew including the Person in Charge shall have undertaken training within the five years before the start of the race in OSR 6.02 Training Topics At least 30% but not fewer than two members of a crew, including the Person in Charge shall have undertaken training within the five years before the start of the race in OSR 6.02 Training Topics When there are only two crewmembers, at least one shall have undertaken training within the five years before the start of the race in OSR 6.02 Training Topics Except as otherwise provided in the Notice of Race, an in-date certificate gained at a World Sailing approved Offshore Personal Survival Training course shall be accepted by a race organizing authority as evidence of compliance with Special Regulation 6.01. See Appendix G - Model Training Course, for further details. Training Topics Giving Assistance to Other Craft Personal Safety Gear, theory and practice Care and Maintenance of Safety Gear Fire Precautions and Firefighting, theory and practical Crew Overboard Identification and Recovery Hypothermia, Cold Shock and Drowning Crew Health Marine Weather Heavy Weather Storm Sails
MoMu1,2 MoMu3	6.01.1 6.01.2 6.01.3 6.01.4 6.01.4 6.02.1 6.02.2 6.02.3 6.02.4 6.02.5 6.02.6 6.02.7 6.02.8 6.02.9 6.02.10 6.02.11	Every member of a crew including the Person in Charge shall have undertaken training within the five years before the start of the race in OSR 6.02 Training Topics At least 30% but not fewer than two members of a crew, including the Person in Charge shall have undertaken training within the five years before the start of the race in OSR 6.02 Training Topics When there are only two crewmembers, at least one shall have undertaken training within the five years before the start of the race in OSR 6.02 Training Topics Except as otherwise provided in the Notice of Race, an in-date certificate gained at a World Sailing approved Offshore Personal Survival Training course shall be accepted by a race organizing authority as evidence of compliance with Special Regulation 6.01. See Appendix G - Model Training Course, for further details. Training Topics Giving Assistance to Other Craft Personal Safety Gear, theory and practice Care and Maintenance of Safety Gear Fire Precautions and Firefighting, theory and practical Crew Overboard Identification and Recovery Hypothermia, Cold Shock and Drowning Crew Health Marine Weather Heavy Weather Storm Sails Damage Control
MoMu1,2 MoMu3	6.01.1 6.01.2 6.01.3 6.01.4 6.01.4 6.02.1 6.02.2 6.02.3 6.02.4 6.02.5 6.02.4 6.02.5 6.02.6 6.02.7 6.02.8 6.02.9 6.02.10	Every member of a crew including the Person in Charge shall have undertaken training within the five years before the start of the race in OSR 6.02 Training Topics At least 30% but not fewer than two members of a crew, including the Person in Charge shall have undertaken training within the five years before the start of the race in OSR 6.02 Training Topics When there are only two crewmembers, at least one shall have undertaken training within the five years before the start of the race in OSR 6.02 Training Topics Except as otherwise provided in the Notice of Race, an in-date certificate gained at a World Sailing approved Offshore Personal Survival Training course shall be accepted by a race organizing authority as evidence of compliance with Special Regulation 6.01. See Appendix G - Model Training Course, for further details. Training Topics Giving Assistance to Other Craft Personal Safety Gear, theory and practice Care and Maintenance of Safety Gear Fire Precautions and Firefighting, theory and practical Crew Overboard Identification and Recovery Hypothermia, Cold Shock and Drowning Crew Health Marine Weather Heavy Weather Storm Sails

	6.02.13 6.02.14	Pyrotechnics and Signalling Gear, theory and practical Emergency Communications, theory and practical
	6.02.15	Liferafts and Abandon Ship, theory and practical
	6.03 6.04	Spare Number Routine Training On-Board
**	0.04	At least annually the crews shall practice the drills for:
**	a)	Crew-Overboard Recovery
**	b)	Abandonment of vessel
	6.05	Medical Training
MoMu0	6.05.1	At least one crewmember shall have a valid STCW A-VI/4-2 (Proficiency In Medical Care) certificate or equivalent
MoMu0	6.05.2	In addition to 6.05.1 another crewmember shall have a valid first aid certificate completed within the last five years meeting:
MoMu1	6.05.2	At least two crewmembers shall have a valid first aid certificate completed
	6 95 9	within the last five years meeting:
MoMu2	6.05.2	At least one crewmember shall have a valid first aid certificate completed within the last five years meeting:
MoMu0,1,2	a)	A certificate listed on the World Sailing website
		https://www.sailing.org/inside-world-sailing/activities-services/technical-
		offshore/technical-services/technical-and-offshore-safety/offshore-
		safety/osr-recognised-first-aid-qualifications/
MoMu0,1,2	b)	STCW First Aid Training complying with A-VI/1-3 - Elementary First Aid or higher STCW level
MoMu3,4	6.05.3	At least one member of the crew shall be familiar with First Aid procedures,
,		hypothermia, drowning, cardio-pulmonary resuscitation and relevant
	6.06	communications systems
MoMu0	6.06.1	Diving Training At least 30% of the crew shall have received appropriate diving training to
Momuo	0.00.1	enable them to carry out basic repairs underwater and to provide assistance
		if necessary in recovery of a crew overboard
		APPENDICES TO SPECIAL REGULATIONS
		Appendix A - Moveable and Variable Ballast
		Appendix B - For Inshore Racing
		Appendix C - For Inshore Dinghy Racing
		Appendix D - A guide to ISO and other Standards
		Appendix E - World Sailing Code for the Organisation of Oceanic
		Races Appendix F - Standard Inspection Card
		Appendix G - Model Training Course
		Appendix G - Model First Aid Training Course
		Appendix J - Hypothermia
		Appendix K - Drogues and Sea Anchors
		Appendix L - Model Keel and Rudder Inspection Procedure
		•

Tue 15 Feb 22 10:13:30 AM – Revised 3.02, updated links to World Sailing

APPENDIX A Moveable and Variable Ballast

Notwithstanding the maximum length limit of 24m in the standard, this Appendix invokes International Standard ISO 12217-2, Small craft – Stability and buoyancy assessment and categorization – Part 2: Sailing boats of hull length greater than or equal to 6m. The functions KFR (Knockdown Recovery Factor) and FIR (Inversion Recovery Factor) are defined in ISO 12217-2, except as modified by this Appendix.

This Appendix applies to Monohull boats only. Unless specifically stated, a requirement applies to Special Regulations Categories 0, 1, 2, 3 and 4. This Appendix does not apply to boats racing under the Category for Inshore Racing.

1 Stability

1.1 Boat Condition

In the calculation of stability data:

- (a) Deck and other enclosed volume above the sheerline and cockpit volume shall be taken into account.
- (b) Mass shall be taken as Minimum Operating Mass as defined by ISO 12217-2, paragraph 3.5.3.

1.2 General Standards

In the assessment of ISO category for boats fitted with moveable and/or variable ballast, ISO 12217-2, paragraph 6.1.4 b) shall not apply. Boats shall comply with paragraphs 6.2.3, 6.3.1 and 6.4. Calculations shall be for the ballast condition that results in the most adverse result when considering each individual stability requirement. ISO 12217-2 Annex C, paragraph C.3.3, first sentence, the word 'may' is replaced with 'shall'. ISO 12217-2 Annex C, paragraph C.3.4 shall not be used in the calculation of righting lever.

1.3 Knockdown Recovery

Boats with moveable/variable ballast shall comply with the following minimum values of Knockdown Recovery Factor (FKR) calculated in accordance with ISO 12217-2 paragraph 6.4.4 with the modification that the reference to ISO 8666 paragraph 5.5.2 changed to incorporate actual mainsail area and centre of effort. The lesser of FKR₉₀ and FKR₋₉₀ shall be used:

SR Category	0	1, 2	3	4
FKR	1.0	0.9	0.8	0.7

Boats with age date prior to 11/04 may seek dispensation from this section 1.3 by application to World Sailing.

1.4 Capsize Recovery

For boats racing under Special Regulations Category 0, Regulation 3.04.1 is modified to read:

Either with, or without, reasonable intervention from the 3.04.1 crew, a boat shall be capable of self-righting from an inverted position. Self righting shall be achievable intact. **Boats** with whether or not the rig is shall moveable/variable ballast this comply with requirement in flat water using manual power only and shall demonstrate that any equipment to be used in rerighting the boat is ready for use at all times and will function and is useable by the crew with the boat inverted. Re-righting the boat shall not require flooding any part of the boat.

Boats with moveable/variable ballast shall comply with the following minimum values of Inversion Recovery Factor (FIR) calculated in accordance with ISO 12217-2:

SR Category 0 FIR 0.9

Boats with age date prior to 11/04 may seek dispensation from this section 1.4 by application to World Sailing.

APPENDIX B SPECIAL REGULATIONS for inshore racing

Special Regulations for inshore racing are intended for use in short races, close to shore in relatively warm and protected waters where adequate shelter and/or effective rescue is available all along the course, held in daylight only.

Part A Basic

Regulation	Item
1.02	Responsibility of Person in Charge
1.02.1	Under RRS 3 the responsibility for a boat's decision to participate in a race or continue racing is hers alone. The safety of a boat and her crew is the sole and inescapable responsibility of the Person in Charge who shall do his best to ensure that the boat is fully found, thoroughly seaworthy and manned by an experienced and appropriately trained crew who are physically fit to face bad weather. The person in charge shall also assign a person to take over his responsibilities in the event of his incapacitation.
2.04.1	All equipment required by OSR shall:
a)	function properly
b)	be regularly checked, cleaned and serviced
c)	if it has an expiry date, it will not have exceeded its expiry date whilst racing
d)	when not in use be stowed in conditions in which deterioration is minimised
e)	be readily accessible
f)	be of a type, size and capacity suitable and adequate for the intended use and size of the boat.

3.02	Watertight and Structural Integrity of a Boa A boat shall be essentially watertight and a	
	openings shall be capable of being	
	immediately secured. Centreboard,	
	daggerboard trunks and the like shall not	
	open into the interior of a hull except via	
	watertight maintenance hatch with the	
	opening entirely above the Waterline	

Part B Portable Equipment A boat shall have:

Regulation	Item	
3.23	one strong bucket with a lanyard and of at least 9	
	litres (2.4 US Gal) capacity	
3.24	one compass (a hand-held is acceptable)	
4.05	one fire extinguisher required if electrical system,	
	engine or stove on board	
4.06	one anchor	
4.22.3	a lifebuoy with a drogue	
4.22.7	A heaving line, no less than 6 mm (1/4") diameter, 15	
	- 25 m (50 - 75') long, readily accessible to cockpit	
4.25	A strong, sharp knife, sheathed and securely	
	restrained shall be provided readily accessible from	
	the deck or a cockpit.	

Each *crewmember* shall have:

5.01.1	A personal flotation device which shall: (a) be equipped with a whistle (b) clearly marked with the boat's or wearer's name (c) if inflatable, regularly checked for air retention Unless otherwise specified by a boat's applicable class rules or by sailing instructions, personal flotation devices shall have at least 150N buoyancy, arranged to securely suspend an unconscious man face upwards at approximately 45 degrees to the water surface.
--------	--------------------------------------------------------------------------------------------------------------------------------------------------------------------------------------------------------------------------------------------------------------------------------------------------------------------------------------------------------------------------------------------------------------------------------------------------------------------------------------

APPENDIX C SPECIAL REGULATIONS for inshore dinghy racing

Special Regulations for inshore dinghy racing are intended for use in races where:-

- participating boats may not be self-sufficient
- the races are short in duration and close to a single manned shore base, in relatively warm and protected waters, in daylight and good visibility
- participating boats can be observed by race organisers at all times
- safety/rescue boats are available all along the course sufficient to enable any competitor to be returned to the shore base in a timely manner
- safety/rescue boats are of a suitable design and properly equipped and are manned by adequately trained and competent personnel including, for each race, at least one skilled in first aid

That the Requirements for Special Regulations for inshore dinghy racing are:-

Unless otherwise prescribed in Notice of Race and/or Sailing Instructions, where class rules include items of safety such rules shall override the corresponding part of these Regulation.

All equipment required by Special Regulations for inshore dinghy racing shall:-

- function properly
- be regularly checked, cleaned and serviced
- when not in use be stowed in conditions in which deterioration is minimised
- be readily accessible
- be of a type, size and capacity suitable and adequate for the intended use and size of the boat.

All boats sailing under Special Regulations for inshore dinghy racing shall be fitted with:-

• A strong point for the attachment of a tow and/or anchor line.

All boats sailing under Special Regulations for inshore dinghy racing shall carry:-

- A personal flotation device (PFD) for each person aboard to ISO 12402-5 -Level 50 or equivalent
- A knife
- If the hull is not self-draining or is able to carry more than 150 litres of free water, a bucket or bailer of not less than 1 litre capacity
- If a trapeze harness is carried it shall be to ISO 10862
- A paddle or means of propelling the boat when not under sail

APPENDIX D A Guide to ISO and other standards

Application and Development Policy

Whenever possible a relevant ISO Standard, CEN Norm, SOLAS regulation or other internationally-recognised standard is called up by OSR. Changes and developments in international standards are reviewed by the Special Regulations Sub-committee and may replace part of Special Regulations. Significant changes will when possible affect new boats and/or new equipment only.

ISO

ISO, the International Organization for Standardization is a world-wide federation of national standards bodies (ISO member bodies). The work of preparing International Standards is normally carried out through ISO Technical Committees. Each member body interested in a subject for which a Technical Committee has been established has the right to be represented on that committee. International organisations governmental and non-governmental, including eg World Sailing, take part in the work. Copies of International Standards may be obtained from a national standards body.

The following International Standards (or Draft Standards) are mentioned in Special Regulations:-

ISO	Subject	Special
standard		Regulation
8729-1	marine radar reflectors	4.10
8729-2	marine radar reflectors	4.10
9650	liferafts	4.20
11812	watertight & quick draining cockpits	3.09
12401	deck safety harness	5.02
	(also published as EN 1095)	
12402	Personal Flotation Devices	5.01
12215	hull construction standards	3.03
12217-2	assessment of stability and buoyancy	3.04.4, 3.05
15085	guardlines (lifelines) trampolines, nets,	3.14, 3.15
	stanchions, hooking points	
17339	sea anchors	4.28

CEN

CEN standards (Norms) are developed in Europe by CEN (European Committee for Standardization – Committée Européen de Normalisation) which publishes ENs (European Norms) and which works closely with ISO. In OSR the following are mentioned:-

EN standard	Subject	Special Regulation
		Regulation
394,399	lifejacket accessories	5.01
396	lifejackets	5.01
1095	deck safety harness	5.02
	(also published as ISO 12401)	
1913-1-3	immersion suits	5.07

ABS

ABS Guide for Building and Classing Offshore Yachts. This Guide to scantlings (construction standards) was originally published by ABS (American Bureau of Shipping) in co-operation with the Offshore Racing Council.

RCD

The RCD (Recreational Craft Directive) is published with the authority of the EC under which "notified bodies" may approve construction standards of boats which may then be entitled to display a CE mark permitting sale in the EC (see OSR 3.03).

SOLAS

The SOLAS (Safety of Life At Sea) Convention is published by IMO (International Maritime Organisation) at which World Sailing has Consultative Status. SOLAS Chapter III, Regulation 3, 10 refers to the LSA (Life Saving Appliances) Code (published as a separate booklet) to which OSR makes the following references:-

LSA Code	Subject	Special Regulation
Chapter III, 3.1, 3.2,	Flares (pyrotechnics)	4.23
3.3		
Chapter II, 2.2.3	Lifejacket lights	5.01
Chapter IV, 4	Liferafts	4.20
Chapter II, 2.3	Immersion suits	5.07.1
Chapter II, 2.5	Thermal protective	4.20
	aids	

Addresses

CEN Central Secretariat, rue de Stassart 36, B-1050 Brussels, Belgium tel +32 2 550 08 11 fax +32 2 550 08 19 www.cenorm.be

ISO Central Secretariat, 1 rue de Varembé, Case Postale 56, CH-1211 Genéve 20, Switzerland email: central@isocs.iso.ch tel +41 22 749 01 11 fax + 41 22 733 34 30 www.iso.org

IMO International Maritime Organization, 4 Albert Embankment, London EC1 7SR, Great Britain email: <u>info@imo.org</u> tel +44 207 735 7611 fax +44 207 587 3210 www.imo.org

APPENDIX E

World Sailing Code for the Organisation of Oceanic Races

An Oceanic Race is defined as any Offshore race over 800 miles.

- 1. Organisers of Oceanic Races should consult with the **SAR (Search and Rescue) authorities** through whose areas a race is proposed to pass. Topics to be considered should among others be;
 - Mutual responsibilities
 - Resources
 - Satellite communications coverage
 - Position reporting systems
 - Safety equipment on board
 - Lessons learned from recent events
 - Exchange of communication addresses, phone numbers etc
- 2. A **Risk Analysis** should be made, covering topics like;
 - Meteorological conditions (icebergs, major currents, fogbanks, eddies etc)
 - Commercial traffic, separation zones etc
 - Stability requirements
 - SAR assets and coverage
 - Piracy and other security matters etc

3. **Environmental aspects** as wild life protective zones should be considered.

4. A **Notice to Mariners** about the race should be produced, usually in cooperation with the organizers national authorities.

5. An **Organization Chart** shall be established with key appointments like the Race Director (when applicable), Chairman of the Race Committee, Principal Race Officer, Safety Officers, Medical Officer, media personnel etc.

6. The Race Organizer should from the participating boats require;

- Crew lists with names, nationalities, contact details, PLB data and telephone numbers to next of kin
- For all boats all data that is registered for radio and data communications like call signs, Maritime Mobile Service Identity(MMSI), EPIRBs etc
- Boat details and descriptions (including electronic pictures)
- Owners/Helmsman declaration regarding liability

7. A **Race Control Centre** should be organized with Duty Officer 24/7. The watch roster should include relevant means to reinforce the working capacity. It may be appropriate to arrange a training course for the duty officers before the race, including potential incident scenarios. A visit for skippers and navigators to the Race Control Centre may be arranged before the start of major long races, if possible also to appropriate Maritime Rescue Co-Ordination Centres (MRCC).

At the Race Control Centre a Log Book should be maintained. A format for daily situation reports (sitreps) should be developed. A Voice recorder should be available to record radio communications and crisis management.

8. A **Safety Information Package** about the race, boat descriptions and details (including electronic pictures), safety equipment, radio communication and medical resources, key personnel at the Race Control etc should be distributed to participating boats as well as the appropriate MRCC's.

9. A **Crisis Management Group** should be organized with the Chairman of the Race Committee, the Safety officer, Medical officer and others as relevant. The team should include media and legal representatives from the organizing body.

10. A **Crisis Support Group** with psychologists, medical and clerical personnel should be available for major incidents, both for immediate support to crews and dependants as well as for crew debriefings at later stages. This may be arranged by the Race Committee or the authorities controlling the area.

11. There may occur incidents that are significant, but still not that serious that MRCC and SAR units will get engaged. For such incidents the Race Organizer should consider to maintain a network of contacts and resources across the racing area to be able to support with towing, transport of equipment etc.

12. The organizer shall produce a **Safety Contingency Plan**, including typical series of actions at accidents as derived from the Risk Analysis. One topic to be covered is when and how to contact dependants, sponsors etc at various stages of lost contact, requests for assistance or emergency calls.

13. All boats shall be equipped to standards which at least comply with the relevant level of Special Regulations as adopted by World Sailing. Additional requirements may be prescribed, like additional radio and medical equipment.

14. In accordance with Special Regulations, an adequate number of crew members on each boat shall have **Survival Training**. Apart from the basic requirements for World Sailing Personal Survival Course as stipulated in Special Regulations Appendix G, the Race organizer can also prescribe :

- What level of sailing together in the actual boat that may be required
- Which practical training sequences that shall be required to by the crew to be performed, like MOB drills, helicopter evacuations etc.

15. A **Safety Check** should be performed before the start, it should include;

- Safety equipment
- Appropriate certificates for radio and satellite communication equipment
- Check of individual and collective training

- Endurance capacity and redundancy of capabilities characteristic for oceanic races like water provision, medical training etc

The full responsibility for safety however always remains with the Person in Charge.

16. A **Positioning Reporting system** should be available, linked to the official race webpage.

17. **Meteorological services** may be allowed to be downloaded from public meteorological centres or may be centrally provided from the Race Organizer to reduce satcom costs.

18. Races shall be conducted in compliance with the World Sailing Racing Rules of Sailing and the COLREGS, whenever it is appropriate for these rules and regulations to be applied. Special attention should be given to traffic separation zones and to give way to commercial traffic.

19. A race organizer when appropriate should, in addition to supplying the relevant SAR authorities of the event, also supply;

- a **Telemedical Service Assistance Service (TMAS)** or inform a TMAS that the organizers have available on demand the following;

- for each boat:

- a list of medicines and medical equipment
- details of any TMAS or private medical service arranged by the boat
- for each crew member:

- name and contact details of physician who certified the crew members fit for entry (when applicable)
- name and contact details of the crew members home physician
- methods for gaining quick access to medical records if necessary
- details of first aid and medical training received

20. The Notice of Race may include ;

- Insurance requirements
- Which individual and collective training that is required
- What meteorological data and forecasts that will be allowed
- Other matters as appropriate
- 21. The **Sailing Instructions** may include instructions;
 - To continuously monitor VHF Channel 16
 - To have the AIS active at all times or to activate the AIS in reduced visibility and passages with extensive commercial traffic
 - For any other safety matters as appropriate
- 22 A **Lessons Learned meeting** about safety issues should be arranged after the race.

APPENDIX F Standard Inspection Cards

Standard inspection cards for each category can be found on the World Sailing website.

https://www.sailing.org/inside-world-sailing/rules-regulations/offshore-special-regulations/

TRAINING

Model Training Course Offshore Personal Safety

With acknowledgements to IMO (International Maritime Organisation), Australian Sailing, RYA (Royal Yachting Association) and US Sailing whose publications have been consulted in the preparation of Appendix G. A possible model course follows.

INTRODUCTION

1 Purpose of the model course: to provide an example of training under World Sailing Offshore Special Regulation Section 6. The model course is not the only means of providing such training. Other courses satisfying the needs of Section 6 may apply to the appropriate MNA for World Sailing Approval (see Introduction paragraph 6). The MNA is vested with the authority to decide which courses meet the requirements and which do not.

2 Use of the model course. The course should be adjusted to address the experience and knowledge of the trainees. In addition to offshore sailing experience, trainees should be familiar with the topics in OSR Special Regulations 6.02. A trainee with particular, suitably documented skills may be excused from that part of the course, e.g. professional medical knowledge.

3 Presentation. Particular presentations may need repeating until the instructor is satisfied that the trainees understand each topic.

4 Evaluation. The final activities on each day are exercises/exams to test the attendees' knowledge. A score of 70% in each of the marked units, plus the instructors' continuous assessments, will provide an overall evaluation.

5 Structure of the model course:

Part A describes the course framework, including suggestions for teaching facilities and equipment.

Part B provides a sample outline of lectures and hands-on sessions with suggested timetable, which should be adjusted to ensure trainees achieve proficiency in the required skills.

Part C describes a possible syllabus, including learning objectives. For more detail on a suggested model course, see the website link shown above.

6 World Sailing Approved Training Courses and Trainee Certification.

6.1.1 The status of "World Sailing Approved" together with authority to use the World Sailing logo may only be awarded to a training course by a World Sailing MNA (Member National Authority), which must be satisfied that the course delivers training as required by OSR Special Regulation Section 6.01 and 6.02.

6.1.2 A grant of approved status requires the MNA to ensure the course provider delivers appropriate training and the MNA must remove such approved status if and when it judges this necessary.

6.2.1 It is not necessary for a training course to follow the Appendix G Model Training Course in order to be approved as in 6.1 above, but the course must deliver the training required by Special Regulation 6.02.

6.2.2 An MNA which lacks experience in offshore training or which, for other reasons, needs or desires advice should contact the World Sailing Secretariat – Offshore and Technical Department.

6.3 A sailor holding an in-date "pass" certificate (each has a validity of 5 years) from an World Sailing Approved Offshore Personal Survival Course shall be accepted by a race organiser as having complied with the requirements of World Sailing Offshore Special Regulation 6.01 and 6.02.

6.4 "Pass" certificates issued at a World Sailing Approved course shall carry the statement "World Sailing Approved Offshore Personal Survival Course" and may carry the World Sailing logo.

6.5 Unless otherwise stated in the Notice of Race, it is not mandatory that a training course for compliance with SR 6.01 and 6.02 is "ISAF/World Sailing Approved," however this status is encouraged wherever possible.

Part A Framework

A1 Class Size: While the class size for the lecture sections of the curriculum may be larger, the maximum recommended group size for hands-on training is twenty (20) with smaller sub-groups as needed for effective communication of specific lessons.

A2 Instructors should have:

• wide experience with offshore sailing including in severe weather

- thorough knowledge of the course material and the requirements of the World Sailing Offshore Special Regulations
- a sound understanding of teaching methods
- a current ISAF/World Sailing approved Offshore Personal Survival Course pass certificate
- experience with liferaft and lifejacket use for in-water training

A3 Facilities and equipment

A 3.1 A classroom with desks or tables and chairs should allow movement of the furniture to create a variety of room arrangements. Ideally, extra rooms will allow the class to split into smaller work groups

A 3.2 The main room should have equipment suitable for all audio-visual presentations positioned appropriately and wired safely.

- A 3.3 Group rooms should include table, chairs, display board and writing materials for instructors and trainees.
- A 3.4 A warm-water swimming pool, deep enough to float everyone, is most suitable for demonstration/training with lifejackets and liferafts and must include all appropriate safety equipment, personnel and facilities.
- A 3.5 An outdoor location with proper safety equipment, personnel and facilities is required for demonstration and training with pyrotechnics and fire extinguishers.

A4 Reference and Display Material

To be modified appropriately by course providers for their own geographic areas.

A 4.1 For the Instructors to understand and have available to trainees in the classroom:

- World Sailing Offshore Special Regulations
- World Sailing RRS (The Racing Rules of Sailing)
- COLREGS (International Regulations for Preventing Collisions at Sea)
- Appropriate Notices to Mariners
- Appropriate World Sailing MNA Training Book, or, if not available, World Sailing's Guide to Offshore Personal Safety or US Sailing's Safety at Sea, Guide to Safety Under Sail and Personal Survival.

A 4.2 Recommended further study, books on material such as:

- The Offshore Special Regulations Handbook by Alan Green (Adlard Coles)
- The Grab Bag Book (F & M Howorth, Adlard Coles)
- Instant Weather Forecasting (A Watts, Adlard Coles)
- Heavy Weather Sailing (A Coles & P Bruce, Adlard Coles)
- Essentials of Sea Survival (F Golden and M Tipton, Human Kinetics)

Part C Suggested Course Outline

Introduction: Explanation of assessment required for ISAF/World Sailing certificate; OSR overview (structural design requirements, vessel portable safety equipment, personal safety equipment, training both in formal sessions and on-board practice); Responsibility of the person in charge (leadership); Responsibility of each crew member for his/her own safety as well as the safety of the vessel and other crew (situational awareness); Importance of crew briefings and displayed stowage chart; Safety ethos

Session 1 - Giving Assistance to Other Craft

Learning Objectives: Laws that cover providing assistance; Moral imperative; Responding to a distress call; Assessing whether you can help; Stages of a typical rescue; Types of assistance you can provide; Maneuvering close to a sinking vessel; Tactics if the other vessel is on fire; Towing and being towed.

Session 2 - Personal Safety Gear, Theory and Practice

Learning Objectives: Life jacket performance factors; Life jacket classification systems; Pros and cons of different inflation systems; Maintaining inflatable life jackets; Using harnesses, tethers, and jack lines/stays; Personal signalling devices.

Session 3 – Care and Maintenance of Safety Gear

Learning Objectives: Pre-departure and under-way inspections; Vessel systems; Safety gear preparation and maintenance; Crew overboard equipment maintenance.

Session 4 – Fire Precautions and Firefighting, theory and practical

Learning Objectives: Common causes of on-board fire; Classes of fires; Fire prevention; LPG (Propane) and alcohol stoves; Extinguisher types and regulations; Firefighting techniques.

Session 5 – Crew Overboard Prevention and Recovery

Learning Objectives: Crew overboard (COB) prevention; Challenges of COB rescue; What a Person in the Water (PIW) can do; Maneuvers to return to the PIW; Dangers of the vessel's proximity to the PIW; Getting the

PIW back on board; Using COB beacons to signal for help; Techniques for high-performance, fully-crewed boats.

Session 6 – Hypothermia, Cold Shock and Drowning

Learning Objectives: Human thermoregulation; Causes of hypothermia; Phases of cold water immersion; Survival in cold water; Classifications of cold exposure; Assessment, care, and treatment; Drowning.

Session 7 – Crew Health

Learning Objectives: Crew responsibility; Contagious diseases; Dehydration; Caloric depletion, low blood sugar; Seasickness; Sprains and strains; Wound management, infection; Burns; Sun injury; Head trauma; Heart attack; Shock; Anaphylactic shock.

Session 8 – Marine Weather

Learning Objectives: Global weather systems; Weather maps; Lows; Squalls and thunderstorms; Thermals; Storm avoidance; Weather forecast models and sources; Wave Dynamics – Wave development, Significant Wave Height (SWH) definition, Unusual waves, currents, and seamounts, Effects of shoaling and lee shores.

Session 9 – Heavy Weather

Learning Objectives: Preparation & evaluation of boat and crew; On-deck safety; Securing the vessel; Preparing the galley; Being a responsible shipmate; Adjusting the plan; Sea state; Heavy weather techniques; Storm tactics; Seeking shelter; After the storm.

Session 10 – Storm Sails

Learning Objectives: Depowering the rig; Reducing sail; Mast support; Reefing the main; Rigging and setting storm headsails and storm trysails.

Session 11 – Damage Control

Learning Objectives: Priorities of damage control; Question of abandoning the boat; Types of damage and breakdowns; Tools and spares; Short-term fixes; Damage control examples; Grounding hazards and consequences.

Session 12 – Search and Rescue Organization

Learning Objectives: When and how to ask for help; Local Rescue Coordination Center (RCC) organization and assets; Commercial ships (AMVER); Transferring to a ship; Helicopter evacuation; Meeting the RCC halfway

Session 13 – Pyrotechnics and Signalling Gear, theory & practical

Learning Objectives: Sound signals; Lights; Visual signals; Pyrotechnic pointers; Deploying flares safely.

Session 14 – Emergency Communications, theory & practical

Learning Objectives: Emergency procedure words; Marine communication options; Making a Mayday call; VHFs and antennas; Know local VHF channels; Digital Selective Calling (DSC) and AIS; GMDSS and why it is important; Crew overboard alarms; Cellular telephone vs VHF; EPIRBs; Single sideband; Satellite data and voice systems.

Session 15 – Liferafts and Abandon Ship, theory & practical

Learning Objectives: Life raft categories; International standards; Valise or canister; Servicing your raft; Emergency packs; Raft storage; Grab or "Ditch" bags; When to launch; Life raft stability; Boarding the raft; Righting after a capsize; Maximizing your chance of survival on-board the raft.

End of each day Evaluations/Exams:

Instructor to facilitate small group discussions of challenging scenarios, which require crucial decision-making, with solutions shared among the entire class and/or administer written exam(s) comprising about 15 minutes of multiple choice questions, plus 2 short essays/listings with 5 minutes for marking after swapping the papers amongst the class. Overall assessment for the course will be a combination of the discussions/exams plus the instructor's overall assessment during both theory and practical sessions.

Part B Outline Timetable (2 pages)

World Sailing Offshore Special Regulations Appendix G Model Training Course Part B Day 1

10		8 7	6	4 τ	.ω Ν	<u>ب</u> د		Session
6.02.12 Search and Rescue Organization Test Scenarios from Lessons Learned and/or exam	Break 6.02.11 Damage Control	6.02.9 Heavy Weather Techniques 6.02.10 Storm sails	Break, with demonstrations 6.02.8 Marine Weather	6.02.6 Hypothermia, Cold Shock & Drowning 6.02.7 Crew Health	6.02 5 Crew overboard prevention and recovery	6.02.1 Giving Assistance to Other Craft	Introduction: OSRs, Safety Ethos,Responsibility of PIV, Leadership	SR Topic
00:30 00:45 08:00	00:30 00:30	00:30 00:30	01:00 00:30	00:30 00:30	00:30	00:30	00:30	Theory
15:45 16:15	14:45 15:15	13:45 14:15	12:15 13:15	11:15 11:45	10:45	10:00	09:00	start
16:15 17:00	15:15 15:45	14:15 14:45	13:15 13:45	11:45 12:15	11:15	10:00	09:30	stop

World Sailing Offshore Special Regulations Appendix G Model Training Course Part B Day 2

		16	15	14		1 3	12	11		Session
Day 2, Total Hours including break = 08:00	Exam & Wrab-ub	6.02.13 Pyrotechnics & Signalling Gear, theory & practice	6.02.14 Emergency Communications, theory & practice	6.02.4 Fire Precautions/Fire Fighting, theory & practice	Lunch Break, with demonstrations	6.02.15 Life Rafts and Abandon Ship, theory & practice	6.02.2 Personal Safety Gear, theory & practice	6.02.3 Care and Maintenance of Safety Gear, practical	Introduction to Hands-On Training	SR Topic
03:15	00:30	00:20	00:20	00:20		00:30			00:15	Theory
04:00		00:40	00:40	00:40		00:45	00:30	00:30		Practical
						10:30 11:45				Start Stop

Part D - Guidelines for an Offshore Personal Survival Refresher Course

For sailors whose certificates have expired, a refresher training course of about 8 hours training may be arranged. It should contain these sessions:

Session 1 (1 hr)	Update on recent changes in Offshore Special Regulations, national relevant documents or any other changes of importance
Session 2 (1 hr)	Update on new safety equipment
Session 3 (1 hr)	Update on recent lessons learned from fatal accidents and incidents in offshore races
Session 4 (1 hr)	Update on national/regional changes in Maritime Search and Rescue organisations, resources, locations etc as well as in relevant meteorological services
Session 5 (2 hrs)	In water training with life vests, liferafts, lifeslings etc
Session 6 (1½ hrs)	Medical and/or fire-fighting training as appropriate regarding national regulations.
Session 7 (½ hr)	Written exam

Detailed contents are to be developed by the appropriate Member National Authority. After the course has been passed with accepted written exam, a new certificate for another five year period may be issued

APPENDIX H MEDICAL TRAINING Model Training Course for an "OSR Compliant First Aid Course"

Part 1 – Introduction

1 General

Below is the framework for an MNA to establish a minimum First Aid training course suitable for offshore racing.

2 Target

The target of this course is to provide the Person in Charge of an offshore racing boat with a crew member that is capable of taking care of common injuries and illnesses on board, as well as to take charge of the immediate medical actions at a major incident on board. Furthermore to advise the Person in Charge when a request for outside assistance is needed, as well as to advise when to retire from the race and proceed to nearest harbour.

3 Use of the model course.

Instructors should have a knowledge of the unique situation of offshore sailing in terms of delivering medical care. It is suggested that instructors be suitably trained and ideally a medical doctor, paramedics or nurse.

For an MNA wanting to establish a course without the specialist knowledge to correctly train and administer instructors it is suggested that they approach a suitable training partner. Training partners could be STCW training centres or land based first aid training providers who have personnel with suitable sailing experience but crucially an understanding of the liability issues. Should an MNA require advise please contact the World Sailing Secretariat – Technical and Offshore Department.

4 Evaluation. The final activities of the day should be an examination, which should be used together with instructors' continuous assessments to provide an overall evaluation. The pass mark is to be taken as 70% in each of the marked/evaluated units.

5 Implementation Detailed requirements are given below. Thorough preparation is the key to successful implementation of the course.

6 Literature

The following books for further study are not endorsed by World Sailing but merely are books suitable for background reading:

• Medical Emergency Afloat

- First Aid at Sea (Douglas Justin and Colin Berry, Adlard Coles Nautical, London) ISBN ISBN 9781408105993
- First Aid Afloat (Dr Robert Haworth) ISBN 9780906754887
- Skipper's Medical Emergency Handbook (Author Dr Spike Briggs, Dr Campbell Mackenzie) ISBN 9780713689372
- Doctor on Board: A Guide To Dealing With Medical Emergencies (Author Jurgen Hauert) ISBN 9781408112724
- MCA Ship Captain Medic book is now available free at <u>http://www.mcga.gov.uk/c4mca/mcga07-</u> <u>home/workingatsea/mcga-medicalcertandadvice/mcgadqs_st_shs_ships_capt_medical_guide.htm</u>
- International Medical Guide for Ships, World Health Organisation, Geneva

General First Aid

 First Aid Manual 9th Edition (Author St John's Ambulance Brigade) ISBN 9781405335379

Non-English Publications

- Pan Pan Medico A Bordo (<u>http://www.panpan.it/</u>)
- Le Guide de la medecine a distance, by Docteur J Y Chauve, published by Distance Assistance BP33 F-La Baule, cedex, France. An English translation is being planned.

<u> Part 2 - Syllabus</u>

The course is planned for 8 hours and includes following sessions;

Session 1 Introduction

- 1.0 Marine medical environment and characteristics
- 1.1 Literature

Session 2 First aid kits for the Special Regulations races categories

- 2.0 Cat 4 contents (recommendations)
- 2.1 Cat 2-3 contents (recommendations)
- 2.2 Cat 1-0 (if relevant)

Session 3 Tele medical communications

- 3.0 Support options (Medical advice services through official bodies)
- 3.1 Radio/Mobile phone options for support
- 3.2 Licences/certificates for VHF/HF radio communications

Session 4 First Aid – The basics

4.0 Basic anatomy/physiology

- 4.1 L-ABCDE (Scene safety, Airway and cervical spine control, Breathing, Circulation and bleeding, Disability, Expose and protect from the environment)
- 4.2 Stopping of serious external bleeding

Session 5 Offshore accidents and actions onboard

- 5.0 Typical accidents onboard (wounds, cuts, sprained wrist etc)
- 5.1 General illnesses, fatigue etc
- 5.2 Actions and treatment
- 5.3 Helicopter evacuation
- 5.4 Transfer of casualty to rescue vessel

Session 6 Special offshore medical conditions

- 6.0 Seasickness
- 6.1 Hypothermia (Person recovered from sea)
- 6.2 Dehydration
- 6.3 Brain concussion
- 6.4 Keeping the blood sugar level up (what to eat and drink)

Session 7 Cardiac and respiratory arrest

- 7.0 Cardiopulmonary resuscitation (CPR)
- 7.1 Artificial respiration
- 7.2 Use of Defibrillator

Session 8 Systematic Accident management

- 8.0 Damage and causality evaluation
- 8.1 Decisions and actions when to call for outside assistance, when to retire and proceed to nearest harbour
- 8.2 Observation and treatment of patients

Session 9 Psychology Treatment

- 9.0 Human reactions in distress
- 9.1 Treatment of psychological breakdowns
- 9.2 Crisis group management
- 9.3 Debriefing procedures

Session 10 Practical training

- 10.0 CPR
- 10.1 Patient observations and treatment
- 10.2 Radio medical training
- 10.3 Decision making When to call for assistance, when to retire?

Session 11 Examination

11.0 A questionnaire of 25 questions, requirement >70 % correct.

APPENDIX J **Hypothermia**

WHAT IS IT?

A condition in which exposure to cold air and/or water lowers body core temperature. Death can result from too low a brain and heart temperature.

WHY BE CONCERNED?

Hypothermia, even mild cases, decreases crew efficiency and increases risk of costly accidents. Proper planning against hypothermia can give a winning competitive edge.

PREVENTION

- Wear warm clothing and a lifejacket/harness. Have proper foul-weather kit for all crew. Dry suits are excellent. Insulate all areas of the body, especially the high heat-loss areas: head, neck, armpits, sides of chest and groin. Keep warm and dry, but avoid sweating; wear layered clothes.
- Rotate watch frequently. ٠
- Get plenty of rest, prevent fatigue.
- Eat and drink normally, no alcohol.
- Prevent dehydration; watch urine colour (drink more if colour becomes more intense).
- Avoid seasickness. •
- Take into account special medical problems of crew members. •
- Regularly train crew in Man Overboard recovery.
- Have two or more crew trained in CPR (Cardio-pulmonary Resuscitation).

SURVIVAL IN COLD WATER (under 75°F, 25°C)

- If boat is in trouble, put on dry or survival suits if carried. Radio for help; give position, number of crew, injuries, boat description. Make visual distress signals. Stay below if possible. Remain aboard until sinking is inevitable.
- If going overboard, launch life raft and EPIRB (Emergency Position Indicating Radio Beacon). Take grab bag, visual distress signals and waterproof hand-held VHF. Get into raft, stay out of water as water conducts heat out of the body 20 times faster than air. Remain near boat if practicable.
- If in the water, crew should stay together near the boat. This makes everyone easier to find, helps morale. Enter life raft, keep dry suit or survival suit on if worn.
- If not wearing dry suit or survival suit, make sure you wear a lifejacket, keep clothes and shoes on for some insulation and flotation. Keep hat on to protect head. Get all or as much of body out of water as soon as possible - into raft or swamped boat or onto flotsam. Avoid swimming or treading water, which increases heat loss. Minimise

exposed body surface. A splashguard accessory on the lifejacket greatly improves resistance to swallowing seawater and also accommodates involuntary "gasping" when plunged into cold water.

WARNING

- First aid for severe and critical hypothermia is to add heat to stabilise temperature only. Rapid re-warming, such as a hot shower or bath, may be fatal; it will, at least, cause complications. Allow body to re-warm itself slowly.
- Body core temperature lags behind skin temperature during re-warming. Keep victim protected for extended period after apparent full recovery or medical help arrives. *Many hours are required for full return to normal temperature even though victim says he has recovered.*
- Always assume hypothermia is present in all man overboard situations in which victim has been exposed for more than 10–15 minutes
- Victims may also be suffering from near drowning, thus needing oxygen. Observe for vomiting.
- In a helicopter rescue, protect victim including the head from rotor blast wind chill

HYPOTHERMIA FIRST AID

ALL CASES

- Keep victim horizontal
- Move victim to dry, shelter and warmth
- Allow to urinate from horizontal position
- Handle gently
- Remove wet clothes cut off if necessary
- Apply mild heat (comfortable to your skin) to head, neck, chest and groin

 use hot water bottles, warm moist towels
- Cover with blankets or sleeping bag; insulate from cold including head and neck
- Report to Doctor by radio

HYPOTHERMIA FIRST AID MILD CASES

- Primary task is to prevent further heat loss and allow body to rewarm itself
- Give warm, sweet drinks *no alcohol no caffeine*
- Apply mild heat source to stabilise temperature and/or
- Re-heat to point of perspiring
- Keep victim warm and horizontal for several hours

MODERATE CASES

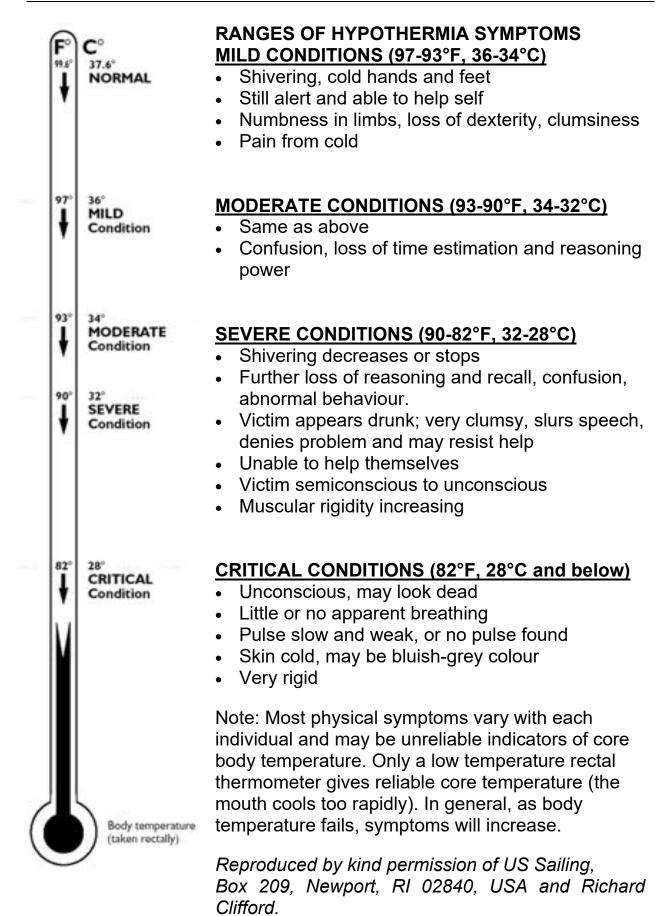
- Same as above
- Offer sips of warm liquid only if victim is fully conscious and able to swallow without difficulty *no alcohol no caffeine*
- Have victim checked by doctor

SEVERE CASES

- Obtain medical advice as soon as possible using your radio
- Assist victim, but avoid jarring him rough handling may cause cardiac arrest or ventricular fibrillation of heart
- No food or drink
- Observe for vomiting and be prepared to clear airway
- Ignore pleas of "Leave me alone, I'm OK" victim is in serious trouble keep continuous watch over victim
- Lay victim down in bunk, wedge in place, elevate feet, keep immobile; no exercise
- Apply external mild heat to head, neck, chest and groin keep temperature from dropping, but avoid too rapid a temperature rise

CRITICAL CASES

- Always assume the patient is revivable hypothermic victims may look dead don't give up – pulse very difficult to feel, breathing may have stopped
- Handle with extreme care
- Tilt the head back to open the airway look, listen and feel for breathing and pulse for *one to two full minutes*
- If there is any breathing or pulse, no matter how faint or slow, do not give CPR, but keep a close watch on vital sign changes
- Stabilise temperature with available heat sources, such as naked chest to back warming by other crew member (leave legs alone)
- If no breathing or pulse for one or two minutes, *begin CPR immediately. Do not give up until victim is thoroughly warm – alive or dead.*
- Medical help imperative hospitalisation needed



APPENDIX K

Drogues and Sea Anchors

TERMINOLOGY

The term "*drogue*" generally means a device dragged from the stern of a vessel which continues to make steerage way through the water but at reduced speed. The term "*sea anchor*" generally means a device streamed from the bows of a vessel practically halted in the water by the action of the sea anchor.

LIFERAFTS

Every liferaft has a sea anchor supplied as part of its equipment. A sea anchor is critical to the safe use of a liferaft and dramatically reduces the chance of liferaft capsize. Its secondary function is to limit drift. A spare sea anchor may be carried in a grab bag. Sea anchors in liferafts should comply with ISO 17339 and the opportunity should be taken at service intervals to ensure this.

DROGUES ON SAILING BOATS

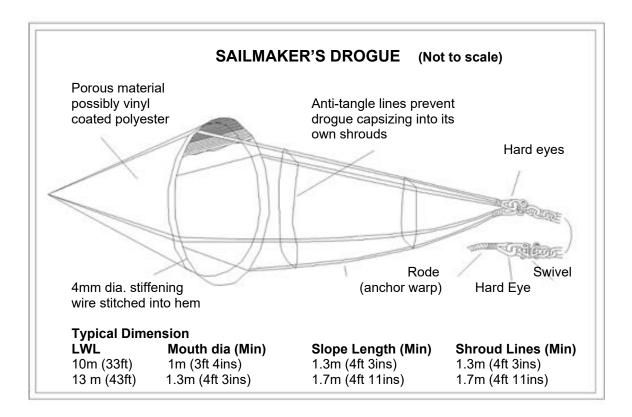
A number of research programmes have been conducted including one for the RORC by the Southampton University Wolfson Unit. In tests drogue deployment repeatedly prevented typical sailing boat forms from being slewed sideways and rolled in heavy breaking seas.

Deployment of a drogue over the stern means that heavy water will break over that part of the sailing boat, so all openings must be properly secured shut.

A "series-drogue" invented by Donald Jordan has the ability to continue to provide drag even if part of the device is "surfing" under a wave crest.

SEA ANCHORS ON SAILING BOATS

The most common form of sea anchor for sailing boats is the "parachute" anchor developed from aviation parachutes. Specialist manufacturers have accumulated much data to demonstrate the effectiveness of the device which can enable a vessel to take seas bows-on, reduce drift to the order of one knot, and resist capsize.



APPENDIX L Model Keel and Rudder Inspection Procedure

The model form is not the only means of meeting the needs of OSR 3.02.3 Evidence of Periodic Structural Inspection, Organizing Authorities may develop on-line forms.

Category 0,1,2 Structural Inspection of a boat shall be completed by a qualified person both internally (may be in the water) and externally (out of the water). The purpose of this inspection is to identify and report to the Owner the condition of the keel and keel structure observed during this inspection. Category 3 inspection: from 1 January 2023 the Owner/representative shall inspect the integrity of the keel and rudder. It is the responsibility of the Owner to undertake any repairs.

Consult the Owners' Manual for the specific boat, steering system and type of keel (e.g. fin, lifting, swinging, full length). Inspect in detail any high-load areas: keel attachment, keel floor, steering systems, rudder(s). Pay special attention to prior repairs, especially following groundings.

Internal Inspection: Check backing plates, bolting arrangements, sump area and keel floors for any signs of cracking, weakening, or de-laminated tabbing. Lead or lead alloy keels may require tightening of bolts to ISO standards due to lead creeping. Inspect keel bolt nuts for corrosion. Check bolt holes for "ovaling." Visually inspect for possible de-bonding of the supporting structure.

External Inspection: Check there are no signs of stress cracks (not gelcoat cracks) around the keel attachments to hull, or movement or opening around the keel/hull interface which may allow water ingress and consequent keel bolt crevice corrosion. If in doubt, sand back bottom paint/gel coat to identify depth of crack. Check keel tip deflection to insure immediate return and no internal concomitant movement in the keel floor. Visually check high stress regions, particularly around the forward and aft hull attachment areas of the keel, for signs of paint or gelcoat cracking or large, deep blisters, which can indicate separation and structural weakness.

Rudder/Steering system: Check bearing area for any damage/stress cracks; check rudder shaft and blade integrity, especially at any shaft joins and at upper connections to hull/deck. Undertake a tip deflection test to identify any excessive movement. If applicable, check rudder straps and gudgeons for corrosion or cracking.

Lifting and swing keels: In addition to above, check there are no significant stress cracks in structure around pins supporting the keel. Check for extensive corrosion on pins, cylinders and supporting metal structure.

Updated 15 February 2022

WORLD SAILING OFFSHORE SPECIAL REGULATIONS Appendix L

Model Keel and Rudder Inspection Form

Boat Name:		Sail Number:		
Owner Name:		Designer:		
Address:				
Owner email:		Builder:		
Primary Launch Date:		Hull Identifica	ition Number:	
World Sailing Plan Revie	ew Certificate Number:			
The following checks m	ay be completed with boat	in the water:		
Item:	Action:		Inspector's Notes:	
Keel Bolts	Check for excessive corrosi Torque to manufacturer's	-		
Internal Hull Structure	Check for signs of structura and/or laminate separation area around keel structure and other stress points.	al failure n especially in		
The following checks to	be conducted externally wi	ith host out of t	the water:	
External Hull	Check for hull stress cracks			
Condition	leading and trailing edge a			
	point to structure, hull app			
	keel sumps.	U		
	Inspect keel/hull interface	for signs of		
	damage by tip deflection to			
Rudder	Check for cracking of the ru	udder		
	bearing/hull assembly.			
	Inspect rudder for integrity	/ by tip		
	deflection test.			
Declaration of Complet	ed Inspection:			
Location:		Date:		
This visual inspection ha	s been conducted to observ	e and report on	visually noticeable indications that may	
			r. It does not ensure that the vessel is	
· · ·	wner has repaired the ident	•		
Print name:	S	ignature:		
Address:				

INDEX Alphabetical Index

This index is intended to be a quick guide to the Regulations. It is not exhaustive. See also the diagrammatic guide and list of contents.

ITEM	REFERENCE	ITEM RE	FERENCE
121.5MHz	3.29	Category 4	2.01.5
406MHz	4.19	Category – Inshore racing	2.01.6
90 degree heel	3.08.3	Category – Inshore Dinghy Ra	cing 2.01.7
abbreviations	1.03	CEN	1.03.1
ABS Guide	3.03.2	central nacelle	3.07.2, 3.16
accessible, readily	2.03.1	centreboard trunks	3.02
aerial, see antenna	3.29	chain, anchors and	4.06
age date	1.03.1	chart, durable stowage	4.12
AIS	3.29	charts	4.11
anchors and chain	4.06	checked, regularly,	2.03.1
antenna	3.29	class associations	1.01.2
antenna, emergency	3.29	cleaned, regularly	2.03.1
aromatic polyamides	4.26	clipping points	4.04
aviation frequencies	3.29	clipping points (multihull)	3.07.2
ballast, movable & variable	App A, 4.20	clips, safety harness, see	5.02
bases, stanchion	3.14.1	snaphooks	
batteries, sealed	3.28.4	coaming	1.03.1
beacons, distress	5.07	co-axial feeder	3.29
bilge pump discharge, cockpit	3.23	cockpit drain	3.09.5
bilge pumps and buckets	3.23	cockpit knife	4.25
bow fairlead	3.26	cockpit sole	3.09.2
bow pulpit	3.14.1	cockpit volume	3.09.4
bucket, fitted	3.18	cockpit, bilge pump discharge	3.23.3
buckets, bilge pumps and	3.23	cockpits	3.09
bulkheads, watertight	3.13	companionway hatch	3.08.4
bulkheads, crash	3.13	compass	3.24
bulkheads, watertight, multihull	_s 3.05.1	compressed gas inflation,	5.01
bulkheads, watertight, multihull	_s 3.05.2	lifejacket	
bunks	3.19	construction standards, hull	3.03
buoy, dan	4.22	contained cockpit	3.08
buoyancy, closed-cell, hull	3.13.1	cooking stove	3.20
buoyancy, permanent flotation	3.05	CPR and first aid	6.05
material		crash bulkheads	3.13
buoyant equipment, miscellaneo		crew overboard identification	4.22
capacity	2.03.1	and recovery	5.01
capsize	3.05.3	crotch strap	
card, deviation	3.24	cutting tools (escape hatch)	3.07.3
Categories of events	2.01	date, age	1.03.1
Category 0	2.01.1	deck	3.02
Category 1	2.01.2	Definitions	1.03
Category 2	2.01.3	deviation card	3.24
Category 3	2.01.4	diameter, minimum, jackstays	4.04.1
	Page	e 60	

Page 60

diameter, minimum, lifelines	3.14.6	fuel, flexible tank	3.28.3
Direction-finding radio receiver	3.29.07	function properly	2.03.1
distance measuring instrument	4.13	Fundamental and Definitions	Section 1.00
drains, cockpit	3.09.8	fundamental rule	1.02.1
drinking water	3.21	gas inflation, lifejacket	5.01
drogue	4.27	General Requirements	2.03
DSC	1.03.1, 3.29	generators	3.28
echo sounder	4.13.2	GMDSS	1.03.1, 3.29
Electric engine	3.28	Governmental authority	1.01.2
electric starter	3.28.4	GPS	3.29
emergency antenna	3.29.01	grab bags	4.21
emergency pumps	4.30	Guide, ABS	3.03.2
emergency steering	4.15	halyards	3.25
emergency drinking water	3.21.3	Halyard lock	3.25 b)
EN	1.03.1	hand flares, red	4.21.1
EN 1095 harness and safety lines	5.02	hand holds	3.22
EN 2913-1 constant wear suits	5.07	handholds (multihull underside)	3.07.2(d)(e)
EN 2913-2 abandonment suits	5.07	harness, safety	5.02
EN 396 lifejackets	5.01	hatch	1.03.1
engines	3.28	hatch, companionway	3.08.3, 4
EPFS	1.03.1	hatch, escape	3.07.2, 3
EPIRB	3.29, 4.19	hatch, inspection	3.02.2
escape hatch	3.07.2, 3	hatch, maintenance	3.02.2
exhaust and fuel supply systems	3.28	headstay	3.14.1
exits, monohulls	3.05.1	heaving line	4.22.5
exits, monohulls	3.06	heavy items	2.03.2
exits, multihulls	3.07	heavy weather sails	4.26
Expiry date	2.04.1 c)	heavy weather, adequate	3.28.1
FA Station	1.03.1	protection	
fairlead, bow	3.26	heel, 90 degrees	3.08.3
fastened, Securely	1.03.1	height, lifeline	3.14.1
fastened, securely	2.03.2	high-visibility colours	4.26.1
features, structural	Section 3	holds, hand	3.22
feeder, co-axial	3.29	hull constructions standards	3.03
fire extinguishers	4.05	hypothermia	6.02
first aid (training)	6.05	immersion suit	5.07
first aid kit	4.08	IMO	1.03.1
first aid manual	4.08	inboard propulsion engine	3.28
fitted bucket	3.18	INMARSAT	4.19
flares (pyrotechnic signals)	4.23	in-mast mainsail furling, setting	4.26
flashlight	4.07	trysail	
flashlight, for crew member	5.06	incident reporting	1.02.3, 2.02
flexible tank, fuel	3.28.3	inshore racing	2.01.6, App. B
flotation, permanently installed	3.05.1	inspection	1.02.2, 2.02
foghorn	4.09	Inspection after grounding	3.02.4
foot stop	3.17	Inspection form, structural	Appendix L
foul weather suit	5.04	inspection, liferafts	4.20
Foul-weather Suit	1.03.1	installed, permanently	1.03.1, 2.03.2
fuel	3.28.3	integrity, watertight	3.02
fuel	3.28	ISAF (renamed World Sailing)	1.03.1
fuel shutoff	3.20.1	World Sailing Approved Training	6.01
fuel supply systems, exhaust, and	3.28	ISO	1.03.1

100 11010	2.00	11	6.04
ISO 11812	3.08	model training course	6.01
ISO 12217-2	3.04	monohull	1.03.1
ISO 8729	4.10	monohulls, exits	3.06
ISO 9650	4.20	monohulls, stability	3.04
jackstays	4.04	multihull nets or trampolines	3.15
Keel and rudder inspection	Appendix L	multihulls, exits	3.07
kit, first aid	4.08	must	1.03.2
knife, grab bag	4.21.1	nacelle, central	3.07.2, 3.16
knife, cockpit	4.25	name, boat's	4.17
knife, personal	5.05	navigation equipment	4.11
lanyard, companionway blocking	3.08.4	navigation lights	3.27
lanyard, bilge pump handle	3.23	navigational charts	4.11
lifebuoy	4.22	nets, multihull. or trampolines	3.15
lifejacket	5.01	number of lifelines	3.14
lifeline	1.03.1	Organising Authorities	1.02.2
lifeline height	3.14.1	opening, vertical, lifelines	3.14
lifelines	3.14	overload indicator flag	5.02
lifelines, minimum diameter	3.14.6	overboard, man	6.04
lifelines, number of	3.14	parachute anchor	4.27
lifelines, special, multihull	3.14	permanently installed	1.03.1
liferaft compartment	4.20	permanently installed	2.03.2
liferaft stowage	4.20	person in charge	1.02
liferafts	4.20	personal location lights	5.03
Lifesling (renamed Recovery	4.22	personal survival training	6.01
Sling)		PLB	1.03.1, 4.19
light list	4.11	plotting equipment	4.11
lights, navigation	3.27	plugs, soft wood	4.03
lights, personal location	5.03	points, clipping	4.04
line, guard, see lifeline	1.03.1	pole and flag	4.22
line, heaving	4.22.5	polyamides, aromatic	4.26
line, safety	1.03.1	proa	1.01
line, static safety	1.03.1	proa	1.03.1
liners or linings for fuel tank	3.28.3	properly, function	2.03.1
lines, safety	5.02	propulsion engine, inboard	3.28
LOA see LH	1.03.1	pulpit, bow	3.14.
log	4.13	pulpit, stern	3.14.
LSA code (liferafts)	4.20	pump, fresh water	3.21.1
LSA code 2.2.3 (lifejacket light)	5.01	pumps, bilge, and buckets	3.23
LWL	1.03.1	purpose and use	1.01
mainsail reefing	4.26	pyrotechnic signals	4.23
maintenance hatch	3.02.1	radar reflector	4.10
man overboard practice	6.04	radio receiver	3.29
manual, first aid	4.08	radio, marine	3.29
marine radio	3.29	rail, guard, see lifeline	1.03.1
marking, hull	4.02	rail, toe	3.17
mast step	3.12	rating systems	1.01.2
may	1.03.2	RCS	4.10
metal tiller, unbreakable	4.15	readily accessible	2.03.1
method of steering, alternative	4.15	receiver, radio	3.29
method		Recreational Craft Directive	3.03
miniflares	5.03	red hand flares	4.21.1
minimum diameter, lifelines	3.14.6	regularly checked, cleaned,	2.03.1
•	D		

id	I	666	3.04
serviced	3.03	SSS stability and flatation multibulla	3.04
repairs, significant	2.03	stability and flotation - multihulls	3.04.3
requirements, general	1.02.2	stability index	3.04.3 3.04
responsibility	4.18	stability, monohulls	3.14.6
retro-reflective material	3.01	stainless steel lifelines	3.14.0
rig	4.16	stanchion bases	3.14.1 3.14
rigging, standing	4.10 3.14.6	stanchions	3.14 3.14.2
rope, synthetic, lifeline closure	1.01.2, 1.03.1	stanchions, special, multihull	3.14.2 3.29.09
RRS	1.02.1	Standard –C satellite terminal	3.29.09
RRS fundamental rule 4	4.10	standards, construction, hull	3.03 4.16
RTE	4.10	standing rigging	4.10 3.28.4
rudder loss	4.15	starter, electric	3.20.4 1.03.1
safety equipment location chart	4.12 5.02	static safety line	3.14.6
safety harness	5.02 1.03.1	steel, stainless, lifelines	3.14.0 4.15
Safety line	1.03.1	steering, alternative method	4.15
safety line, static	4.01	steering, emergency	
sail numbers		step, mast	3.12
sails, storm and heavy weather	4.26	STIX	1.03, 3.04
SAR	1.03.1	stop, foot	3.17
SART	1.03.1 3.03	storm and heavy weather sails	4.26 4.26
scantlings		storm jib	
sea anchor	4.27	storm trysail	4.26
sea cocks or valves	3.10	stove, cooking	3.20
sealed batteries	3.28.4	stowage, liferaft	4.20
sealed container	3.21.3	straps, crotch, thigh	5.01,
searchlight	4.07	strength of build	3.01
securely fastened	1.03.1	strobe light, watertight	4.21
securely fastened	2.03.2	strobe light, watertight	5.03
self-righting	3.04.3	structural features	Section 3
serviced, regularly	2.03.1	Structural inspection	3.02.2
servicing, liferafts	4.20	suit, foul-weather	1.03.1
shall	1.03.2	suit, foul-weather	5.04
sheet winches	3.11	suit, immersion	5.07
sheeting positions on deck	4.26	survival equipment	5.07
should	1.03.2	synthetic rope, lifeline closure	3.14.6
shrouds	3.01	tank, flexible, fuel	3.28.3
shutoff, fuel	3.20.1	tanks, water	3.21.1
shutoff, fuel	3.28.3	taut, lifelines shall be	3.14.2
signals, pyrotechnic	4.23	terminals, lifeline	3.14
significant repairs	3.03	tethers (safety lines)	5.02
size	2.03.1	thigh straps	5.01
soft wood plugs	4.03	through-hull openings	3.10
SOLAS	1.03.1	tiller, unbreakable metal	4.15
SOLAS flares	4.23	toe rail	3.17
SOLAS lifejacket light	5.01	toilet	3.18
SOLAS liferafts	4.20	tools and spare parts	4.16
sounder, depth	4.13	tools, cutting (escape hatch)	3.07.3
spare parts, tools	4.16	training	6.0
spectra/dyneema	3.14.6	trampoline	3.15
speed	3.28.1	transceiver, watertight, VHF,	4.21.
speed	4.13 5.01	hand-held	2.00
splashguard	5.01	trunks, centreboard	3.02
	Deere		

trysail, storm	4.26
type	2.03.1
U-bolts	4.04.2
usage, word	1.03
valves, or sea cocks	3.10
vertical openings, lifelines	3.14
VHF	3.29
VHF transceiver, watertight hand-	4.21
held	
volume, cockpit	3.09.7
water pressure	3.13.2
water tanks	3.21.1
water, drinking	3.21.2
water, emergency	3.21.3
watermaker	3.21.2
watertight bulkheads	3.13
watertight bulkheads, multihulls	3.05.1
watertight bulkheads, multihulls	3.05.2
watertight hand-held VHF	4.21
transceiver	
watertight integrity	3.02
watertight strobe light	4.21
webbing, jackstays	4.04.1
well, bow, lateral or stern	3.09.3
whistle	4.22
whistle, lifejacket	5.01
winches, sheet	3.11
wing mast as substitute trysail	4.26
wood, plugs, soft	4.03
word usage	1.03
yacht	1.03.3



Official Partners







office@sailing.org

www.sailing.org

sport / nature / technology